



Workbook


# WORLD ENGLISHIntro

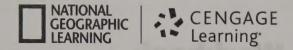
SECOND EDITION

Real People • Real Places • Real Language

Kristin L. Johannsen, Author Rob Jenkins, Series Editor







#### **World English Intro Workbook**

Real People, Real Places, Real Language Kristin L. Johannsen, Author Rob Jenkins, Series Editor

Publisher: Sherrise Roehr

**Executive Editor: Sarah Kenney** 

Senior Development Editor: Margarita Matte

Development Editor: Brenden Layte

Assistant Editor: Alison Bruno

Editorial Assistant: Patricia Giunta

Media Researcher: Leila Hishmeh

Senior Technology Product Manager: Scott Rule

Director of Global Marketing: Ian Martin

Senior Product Marketing Manager:

Caitlin Thomas

Senior Director of ELT Production:

Michael Burggren

Production Manager: Daisy Sosa

Content Project Manager: Andrea Bobotas

Senior Print Buyer: Mary Beth Hennebury

Cover Designer: Aaron Opie

Art Director: Scott Baker

Creative Director: Chris Roy

Cover Image: Martin Roemers/Panos Pictures

Compositor: MPS Limited

Copyright © 2015, 2010 National Geographic Learning, a part of Cengage Learning

ALL RIGHTS RESERVED. No part of this work covered by the copyright herein may be reproduced, transmitted, stored or used in any form or by any means graphic, electronic, or mechanical, including but not limited to photocopying, recording, scanning, digitizing, taping, Web distribution, information networks, or information storage and retrieval systems, except as permitted under Section 107 or 108 of the 1976 United States Copyright Act, without the prior written permission of the publisher.

For product information and technology assistance, contact us at Cengage Learning Customer & Sales Support, 1-800-354-9706

For permission to use material from this text or product, submit all requests online at cengage.com/permissions
Further permissions questions can be emailed to permissionrequest@cengage.com

World English Intro Workbook ISBN: 978-1-285-84842-6

#### **National Geographic Learning**

20 Channel Center Street Boston, MA 02210 USA

Cengage Learning is a leading provider of customized learning solutions with office locations around the globe, including Singapore, the United Kingdom, Austrailia, Mexico, Brazil, and Japan.

Cengage Learning products are represented in Canada by Nelson Education, Ltd.

Visit National Geographic Learning online at ngl.cengage.com Visit our corporate website at www.cengage.com

Scope an	d Sequence	 vii
Credits		viii
Unit 1	Friends and Family	9
Unit 2	Jobs around the World	15
Unit 3	Houses and Apartments	 21
Unit 4	Possessions	27
Unit 5	Daily Activities	33
Unit 6	Getting There	 39
Unit 7	Free Time	45
Unit 8	Clothes	 51
Unit 9	Eat Well	57
Unit 10	Health	63
Unit 11	Making Plans	 69
Unit 12	On the Move	75

# STUDENT BOOK SCOPE AND SEQUENCE

	Unit Goals	Grammar	Vocabulary
Friends and Family Page 2	<ul> <li>Meet and introduce people</li> <li>Identify family members</li> <li>Describe people</li> <li>Present your family</li> </ul>	Present tense be I'm Kim. They're Maria and Lola. Be + adjective They're young. Is John single? Questions with be and short answers Are you married? Yes, I am/ No I'm not.	Greetings and introductions Family members Adjectives to describe people
Jobs Around the World Page 14	<ul> <li>Identify jobs</li> <li>Talk about jobs</li> <li>Talk about countries</li> <li>Compare jobs in different countries</li> </ul>	Contractions with <i>be:</i> Negative; Indefinite articles  He isn't a doctor. Pat's an artist.  Be + article + adjective + noun  Russia is a big country.	Jobs Numbers Words to describe the weather Continents, countries, and cities
Houses and Apartments Page 26	<ul><li>Identify places in a home</li><li>Describe your house</li><li>Identify household objects</li><li>Compare houses</li></ul>	There is/there are  There are three bedrooms. Is there a garage?  Prepositions of place: in, on, under, next to  Your magazine is under your bag.	Places in a home Furniture and household objects
TEDTALKS Video Page 38	Kent Larson: Brilliant Design	s to Fit More People in Every City Video	Strategy: Using Visual Cues
Possessions Page 42	<ul> <li>Identify personal possessions</li> <li>Talk about other people's possessions</li> <li>Buy a present</li> <li>Talk about special possessions</li> </ul>	Demonstrative adjectives  Are these your books? That is not your bag.  Possessive nouns It's Jim's bag.  Have  She has a camcorder.	Personal possessions Electronic products
Daily Activities Page 54	<ul> <li>Tell time</li> <li>Talk about people's daily activities</li> <li>Talk about what you do at work or school</li> <li>Describe a job</li> </ul>	Simple present tense: statements, negatives, What time? questions, and short answers  They get up at 7 o'clock. What time do you start work?  Adverbs of frequency: always, sometimes, never I never answer the phone.  Time expressions	Daily activities Telling time Work and school activities Time expressions
Getting There Page 66	<ul> <li>Ask for and give directions</li> <li>Create and use a tour route</li> <li>Describe transportation</li> <li>Record a journey</li> </ul> Karen Bass: Unseen Footage	Prepositions of Place; Imperatives  Turn left and walk for two blocks. The hotel is across from the park.  Have to She has to change buses.	City landmarks Directions Ground transportation

Listening	Speaking and Pronunciation	Reading	Writing	Video Journal
Listening for general understanding and specific information People describing their families	Talking about your family The /r/ sound	National Geographic: "Families around the World"	Writing sentences to describe your family	National Geographic: "Animal Families"
Focused listening People describing their jobs	Asking for and giving personal information Numbers Contractions with be	National Geographic: "Different Farmers"	Writing a paragraph to describe a person's job	National Geographic: "A Job for Children"
Listening for general understanding and specific details People talking about their houses	Describing your house Final –s	TEDTALKS  "Kent Larson: Brilliant Designs to Fit More People in Every City"	Writing descriptions of houses Writing Strategy: Topic Sentence	National Geographic: "A Very Special Village"
Listening for specific	Talking about the personal	National Geographic:	Summarizing a class	National Geographic:
information People proving ownership	possessions of others /iz/ and / <b>I</b> / sounds	"Jewelry"	Survey Using commas	"Uncovering the Past"
Listening for general understanding and specific details  Describing a photographer's work	Asking and answering questions about work or school activities Falling intonation on statements and information questions	TEDTALKS  "Karen Bass: Unseen Footage, Untamed Nature"	Writing a job description	National Geographic: "Zoo Dentists"
Listening for specific information Radio ad for a tour	Ask for and give directions  Yes/no questions and short answers	National Geographic: "Journey to Antarctica"	Writing a travel itinerary	National Geographic: "Volcano Trek"

#### Vocabulary **Unit Goals** Grammar · Identify activities that are Present continuous tense **Pastimes** Free Time Page 82 happening now I'm not watching TV. I'm Games and sports · Make a phone call reading. · Talk about abilities Can (for ability) Talk about sports He can't play the guitar. He can sing. · Identify and shop for clothes Can/could (for polite requests) Colors Clothes Page 94 · Buy clothes Can I try on these shoes? Clothes · Express likes and dislikes Likes and dislikes · Learn about clothes and I love your sweater! She hates pink. colors Eat Well Page 106 · Order a meal Some, any Food types · Plan a party There's some ice cream in the Meals fridge. · Describe your diet Quantities How much/how many · Talk about a healthy diet Count/non-count nouns How many oranges do we need? **How much** chocolate do we have? Video Page 118 Ron Finley: A Guerilla Gardener in South Central L.A. Video Strategy: Using Visual Cues · Identify parts of the body to Review of simple present tense Parts of the body Health Page 122 say how you feel My back hurts. Common illnesses · Ask about and describe Look + adjective Feel + adjective Remedies symptoms John looks terrible. I feel sick. Identify remedies and give Should (for advice) advice You **should** take an aspirin. Describe how to prevent health problems · Plan special days Be going to Making Plans Page 134 Special plans Describe holiday traditions What are you going to do? American holidays We are going to have a party. · Make life plans **Professions** Would like to (for wishes) · Express wishes and plans I would like to be a doctor. On the Move Page 146 · Use the simple past Simple past tense Verbs + prepositions of movement · Give biographical We went to the mountains. information He moved from San Francisco to Preparing to move

New York.

Describe a moveDiscuss migrations

Listening	Speaking and Pronunciation	Reading	Writing	Video Journal
Listening for specific information Telephone conversation	Have a phone conversation /ʃ/ and /tʃ/ sounds  Can and can't	National Geographic: "Soccer—The Beautiful Game"	Writing sentences about your abilities	National Geographic: "Danny's Challenge"
Listening for specific details Listening to people shopping for clothes	Describing people's clothes Could you	National Geographic: "Chameleon Clothes"	Writing about what people are wearing	National Geographic: "Traditional Silk-Making"
Listening for specific details Conversation to confirm a shopping list	Planning a dinner And	TEDTALKS  "Ron Finley: A Guerilla Gardener in South Central L.A."	Writing sentences about eating habits Writing Strategy: Self-Correct	National Geographic: "Slow Food"
Listening for general understanding and specific details  Describing symptoms to a doctor	Describing symptoms and illnesses; giving advice Sentence stress	National Geographic: "Preventing Disease"	Writing a paragraph on disease prevention	National Geographic: "Farley, the Red Panda"
Listening for general understanding and specific details American holiday traditions	Talking about celebrating holidays  Be going to (reduced form)	TEDTALKS "Derek Sivers: Keep Your Goals to Yourself"	Writing about one's plans for the future	National Geographic: "Making a Thai Boxing Champion"
Listening for general understanding and specific details Biographies of famous immigrants	Discussing moving —ed endings	National Geographic: "Human Migration"	Writing a vacation postcard	National Geographic: "Monarch Migration"

#### **PHOTO**

Cover Photo: Martin Roemers/Panos Pictures

10: (1) © iStockphoto.com/YinYang, (2) © iStockphoto.com/digitalskillet, (3) © iStockphoto.com/digitalskillet, (4) © iStockphoto.com/ mamahoohooba, (5 left) © iStockphoto.com/bo1982, (5 right) © iStockphoto.com/bbossom, (6) © iStockphoto.com/stevecoleimages, (7) © Apollofoto/Shutterstock.com; 11: (1) © iStockphoto.com/arekmalang, (2) Image Source/Getty Images, (3) © iStockphoto.com/MBI\_Images, (4) © iStockphoto.com/graffoto8, (5) © T-Design/Shutterstock.com. (6) Image Source/Getty Images, (7) Miroslav Ferkuniak/Dreamstime. com, (8) © iStockphoto.com/theboone; 12: (bottom) © iStockphoto. com/TAGSTOCK1; 15: (1) © iStockphoto.com/NadejdaReid, (2) © Diego Cervo/Shutterstock.com, (3) © Francis Wong Chee Yen/Shutterstock.com. (4) © iStockphoto.com/YinYang, (5) © iStockphoto.com/njgphoto, (6) © AVAVA/Shutterstock.com, (7) © iStockphoto.com/KentWeakley, (8) © iStockphoto.com/RobertDupuis; 21: (1) © Rodenberg Photography/ Shutterstock.com, (2) Irina88w/Dreamstime.com, (3) © Baloncici/ Shutterstock.com, (4) © iStockphoto.com/Pinopic, (5) Thomas Barwick/ Getty Images, (6) Maxym022/Dreamstime.com, (7) © iStockphoto.com/ gerenme, (8) © pics721/Shutterstock.com; 22: (middle) © iStockphoto. com/adpower99, (bottom) © iStockphoto.com/Yvan Dubé; 28: (top) Hans Surfer/Moment/Getty Images; 29: (1) Gae13/Dreamstime.com, (2) © iStockphoto.com/Stephen Krow. (3) © iStockphoto.com/kodobist. (4) © iStockphoto.com/hudiemm, (5) Digifoto Diamond/Alamy, (6) © iStockphoto.com/CostinT, (7) © Milos Luzanin/Shutterstock.com, (8) 55hasan/Dreamstime.com; 30: (top right) © iStockphoto.com/ Becart, (middle left) © iStockphoto.com/RonTech2000, (bottom right) © iStockphoto.com/umahtete; 31: © iStockphoto.com/JJRD; 33: (1) © StockLite/Shutterstock.com, (2) © iStockphoto.com/killerb10, (3) © iStockphoto.com/InspiredFootage, (4) © iStockphoto.com/ Neustockimages, (5) Joel Sartore/National Geographic Creative, (6) © iStockphoto.com/Oktay Ortakcioglu; 34: (top) © iStockphoto.com/ mgkaya, (middle) Hongqi Zhang/Alamy; 36: (top) altrendo images/Getty Images, (middle) © iStockphoto.com/KateLeigh, (bottom) © Monika Wisniewska/Shutterstock.com; 37: © Rob Marmion/Shutterstock.com; 39: (1) © iStockphoto.com/monkeybusinessimages; (2) © iStockphoto. com/MorePixels; (3) © iStockphoto.com/Justin Horrocks, (4) © iStockphoto.com/3bugsmom, (5) © iStockphoto.com/Juanmonino, (6) © iStockphoto.com/Brian Raisbeck, (7) © iStockphoto.com/Gesundheit. (8) © ExaMedia Photography/Shutterstock.com, (9) mediacolor's/ Alamy, (10) Michael Coyne/Getty Images, (11) Michael Dwyer/Alamy, (12) David R. Frazier Photolibrary, Inc/Alamy; 40: (left) View Stock/ Alamy; 41: (1) © iStockphoto.com/Rakdee, (2) © iStockphoto.com/ Rakdee, (3) © iStockphoto.com/Rakdee, (4) © iStockphoto.com/Rakdee; 42: (top) P. Batchelder/Alamy; 43: (top) © iStockphoto.com/shaunl, (middle) © iStockphoto.com/Dirk Freder, (bottom left) © iStockphoto. com/guysargent, (bottom right) @ iStockphoto.com/Veni; 46: (top) @ iStockphoto.com/Lise Gagne, (bottom) © iStockphoto.com/OJO\_Images; 47: (1) © iStockphoto.com/microgen, (2) © iStockphoto.com/Sportstock, (3) © iStockphoto.com/ YinYang, (4) © iStockphoto.com/Matt\_Brown, (5) © iStockphoto.com/technotr, (6) © iStockphoto.com/Leonardo

com/kelvinjay; 48: (c) AP Images/Francois Mori; 49: (top) xPACIFICA/ National Geographic Creative, (top middle) © iStockphoto.com/Syldavia, (bottom middle) © iStockphoto.com/gbh007, (bottom), ©Tatiana Popova/ Shutterstock.com; 52: (top) © iStockphoto.com/FotoSpeedy; 53: (1) © iStockphoto.com/pixitive, (2) © iStockphoto.com/magnetcreative, (3) Bjørn Hovdal/Dreamstime.com, (4) © iStockphoto.com/Floortje, (5) © iStockphoto.com/Muhla1, (6) © iStockphoto.com/Entienou, (7) © iStockphoto.com/bluekite, (8) © iStockphoto.com/konradlew; **55**: (top) © iStockphoto.com/JustinVoight, (bottom) © iStockphoto.com/ GlobalStock; 58: Eri Morita/The Image Bank/Getty Images; 60: (left) © Peter Baxter/Shutterstock.com, (middle) © wizdata1/Shutterstock. com, (right) James Roman/iStock 360/Getty Images; 61: (left) © iStockphoto.com/vgajic, (middle) © iStockphoto.com/smpics, (right) Stock Connection/SuperStock; 64: (1) © Carlos Caetano/Shutterstock. com, (2) © iStockphoto.com/WillSelarep, (3) © iStockphoto.com/ digitalskillet, (4) @ iStockphoto.com/Yuri Arcurs, (5) @ Adam Gregor/ Shutterstock.com; 65: (top) © Rob Marmion/Shutterstock.com, (bottom) © iStockphoto.com/dardespot; 66: (top) © iStockphoto.com/Kirby Hamilton, (bottom) © iStockphoto.com/Bogdan Kosanovic; 67: (bottom) © joannawnuk/Shutterstock.com; 69: (1) @istockphoto.com/Shelly Perry, (2) Blend Images/Alamy, (3) © iStockphoto.com/webphotographeer, (4) © iStockphoto.com/SolStock, (5) © wavebreakmedia/Shutterstock.com, (6) © Celso Pupo/Shutterstock.com; 70: (top) Christophe Boisvieux/Age Fototstock, (middle) © iStockphoto.com/Vitalina Rybakova, (bottom) Stanislav Sokolov/Age Fotostock; 71: right Fotosearch/Getty Images; 72: right © iStockphoto.com/pafe, (left top) © iStockphoto.com/furtaev, (left middle) © Sheftsoff/Shuterstock.com, (left bottom) © istockphoto. com/Neustockimages; 75: (top) © iStockphoto.com/mamahoohooba, (bottom) © iStockphoto.com/Vikram Raghuvanshi; 77: (1) Image Source/ Getty Images, (2) © V. J. Matthew/Shutterstock.com, (3) © iStockphoto. com/asasirov, (4) © StockLite/Shutterstock.com, (5) © iStockphoto. com/YinYang, (6) Image Source/Digital Vision/Getty Images, (7) © iStockphoto.com/Squaredpixels, (8) © Blinka/Shutterstock.com; 79: (top right) © luca amedei/Shutterstock.com, (bottom left) © iStockphoto.com/ uschools, (bottom right) © iStockphoto.com/zarinmedia.

Patrizi, (7) Erwin Purnomo Sidi/Dreamstime.com. (8) © iStockphoto.

#### **ILLUSTRATION:**

9: Keith Neely/IllustrationOnline.com; 12: Keith Neely/IllustrationOnline.com; 16: Ted Hammond/IllustrationOnline.com; 18–19: Ralph Voltz/IllustrationOnline.com; 23: Patrick Gnan/IllustrationOnline.com; 24: Ralph Voltz/IllustrationOnline.com; 27: Ted Hammond/IllustrationOnline.com; 28: Ralph Voltz/IllustrationOnline.com; 40–41: (5) Kenneth Batelman; 42: (1) (2) (5) (6) Ted Hammond/IllustrationOnline.com; 42: (3) (4) Patrick Gnan/IllustrationOnline.com; 45: Ralph Voltz/IllustrationOnline.com; 51: Ted Hammond/IllustrationOnline.com; 54: Nesbitt Graphics (all insets are Ted Hammond/IllustrationOnline.com); 57: Patrick Gnan/IllustrationOnline.com; 59: Patrick Gnan/IllustrationOnline.com; 63: Ralph Voltz/IllustrationOnline.com; 73: National Geographic Maps; 76: Ralph Voltz/IllustrationOnline.com; 78: National Geographic Maps.

# Lesson A GRAMMAN AND VOICABILLARY

Unscramble the conversations. Add capitals and punctuation.

1. A: it hi how's going Hi. How's it as a series of the se

B: fine you and \_\_\_\_\_

2. A: good how you morning are \_\_\_\_\_

B: fine how thank and are you you \_\_\_\_\_

3. A: this friend is Yong-Jun my \_\_\_\_\_

B: you nice meet to Yong-Jun

C: nice too to meet you \_\_\_\_\_

Write the sentences again. Use contractions.

1. We are Tom and Jason. We're Tom and Jason.

2. He is Mr. Smith.

3. I am Aisha.

4. You are Stefan.

5. They are Luis and Marta.

6. She is Noriko.

Complete the sentences with possessive adjectives (my, your, his, her, their, our).



1. His name is Jacob.



4. names are Mr. and Mrs. Lee.



2. name is Jenny.



**5.** name is Annie.



Jenny and Katelyn.



**6.** name is Mr. Black.

# Lesson B BRAMMAR AND VOCABULARY

6. ranthomderg

Unscramble the family members.

1. refaht father

	2. therom	
	3. rotherb	8. hdilrcne
·	<b>4.</b> retiss	9. ranspte
	5. fagraertndh	10. sngteradpran
D	Label the people in the family tree	),
1. grandfather	2	
3.	4.	
5	me 6	
	Complete each sentence with	
7.	<ol> <li>These are my grandparer and Miku.</li> </ol>	nts names are Takumi
P	2. Theseand Miyu.	_ my parents. Their names are Kaito
	3. This is my sister	
r .		name is Yamato.
	5. This	our son. His name is Daito.

# Lesson C SMAMMAR AND VOICABLE ANY

Label the pictures with words from the box.























Describe people in your family.

1.	My grandmother is	short with	curly gray hair.	. ~

<b>2.</b> My	y father is	with	
--------------	-------------	------	--

Complete the conversations.

1. /	A:	You're tal	l and	blond.	у у	our	sister tall,	too?
------	----	------------	-------	--------	-----	-----	--------------	------

2. A: \_\_\_\_\_your brothers married?

B: David	married. His wife	very attractive. Paul	married
0	ingle		

Answer the questions.

1.	Are you tall?	

# Two Families

Read about the two families.



This is the Carter family. Nancy and Jeff are married. Nancy is short with long blond hair. Her husband Jeff is tall with wavy black hair. They have three children, a son and two daughters. Their son is David. He is tall with short, curly brown hair. Their daughters are Sara and Emma. They are pretty. They both have long straight hair like their mother.



Meet Hiroshi Yamada and his family. Hiroshi is tall and handsome with short black hair. His wife is Mari. Mari is pretty with long, straight black hair. They have two children, a son and a daughter. Their son is Yuji. He has very short hair. Their daughter is Ava. She is pretty with long hair. They both have straight black hair like their parents.

	ite the name.		
	Hiroshi is her husband.		_
	Nancy is his wife.		
	Aya is his sister.		
4.	David is their brother.		and
	Yuji and Aya are his children		
	Mari is their mother.		
	Jeff is their father,		<u></u>
8.	Sara is her sister.		
Cir	cle <i>Yes</i> or <i>No</i> .		
1.	David has two sisters.	Yes	No
2.	Hiroshi is short.	Yes	( No
3.	Jeff has straight hair.	Yes	No
4.	Nancy has three children.	Yes	No
5.	Mari is single.	Yes	No
6.	Sara and Emma are twins.	Yes	No
7.	Yuji has curly hair.	Yes	No
8.	Mari is pretty.	Yes	No
	aw a picture of your family. Write	Sentences and	out the people.
1000	NA	مرام واخلال المرحد	nut deven a car
•	My grandfather is old. He is	vali With Sho	ort, wavy gi
2.			

# Review

Solve the crossword puzzle with vocabulary and grammar from this unit.



Across	
1.	name is Young-Mi. I'm from Korea
4.	This is my mother name is Mary.
5.	your brother married?
7.	My is very old. He's 92 years old!
11.	This is my father name is Mark.
12.	Annie is She's 7 years old.
Down	
1.	Paulo is Alina is his wife.
2.	I have one sister and two `
3.	These are my friends names are
	Mia and Alex.
6.	"Are you married?" "No, I'm"
7.	afternoon!
8.	How you?
9.	My father, mother, sisters, and brother are
	my
10.	

My (1)	is Samuel. I'm (2)
with (3)	, straight brown hair. I have
one (4)	She is Isabel. She is young with long
(5)	hair. I'm (6)
My wife is Natal	ia. She is short with curly blond hair. We have two
(7)	, a son and a (8)
,	
/rite a descript	ion of you and your family. Use words from the unit.
ſ	ion of you and your family. Use words from the unit.
ſ	
,	,

# JOBS AROUND THE WORLD

# Lesson A HAMMAR SUB VOLABILIARY

Write a sentence about these jobs.

















6.

Write negative sentences. Use contractions.

- 1. He's a student.
- 2. They're old. \_\_\_\_\_
- 3. She's an architect.
- 4. You're a teacher.
- **5.** We're tall. \_\_\_\_\_
- **6.** It's interesting.

Write the correct indefinite article: a or an.

- 1. \_\_\_\_ teacher 3. \_\_\_\_ daughter 5. \_\_\_\_ job 7. \_\_\_\_ engineer 9. \_\_\_\_ chef

- 2. \_\_\_\_ architect 4. \_\_\_\_ child 6. \_\_\_\_ son 8. \_\_\_ husband 10. \_\_\_\_ artist

Write the answers for the questions.

- 1. A: How's your wife?
  - B: She's tine:
- 2. A: How are the children?
- 3. A: How old is Steven now?
- 4. A: Is he married?
  - B:

# Lesson B GRAMMAR AND VOCABULARY

1.	(what your is name) What is your name		
	My name is		
2.	(are how you old)		
3.	(job is what your)		
4.	(your is job interesting)		1 .
5.	(old is father how your)		
6.	(job what his is)		
7.	(job interesting is his)		
Re	ead the answers. Write the questions.		
	ead the answers. Write the questions.  What is your name		
	What is your name My name is Mayumi Tanaka.		
1.	What is your name  My name is Mayumi Tanaka.  I'm 29 years old.		
1.	What is your name  My name is Mayumi Tanaka.  I'm 29 years old.		
1.	What is your name  My name is Mayumi Tanaka.  I'm 29 years old.  No, I'm not. I'm single.		
<ol> <li>1.</li> <li>2.</li> <li>3.</li> <li>4.</li> </ol>	What is your name  My name is Mayumi Tanaka.  I'm 29 years old.  No, I'm not. I'm single.  I'm a banker.		
<ol> <li>1.</li> <li>2.</li> <li>3.</li> <li>4.</li> </ol>	What is your name  My name is Mayumi Tanaka.  I'm 29 years old.  No, I'm not. I'm single.		
1. 2. 3. 4.	What is your name  My name is Mayumi Tanaka.  I'm 29 years old.  No, I'm not. I'm single.  I'm a banker.		
1. 2. 3. 4.	What is your name  My name is Mayumi Tanaka.  I'm 29 years old.  No, I'm not. I'm single.  I'm a banker.  Yes. It's very interesting.  atch each question to an answer. Write the letter.		She's an enginee
<ol> <li>1.</li> <li>2.</li> <li>3.</li> <li>4.</li> <li>5.</li> <li>Ma</li> <li>1.</li> </ol>	What is your name  My name is Mayumi Tanaka.  I'm 29 years old.  No, I'm not. I'm single.  I'm a banker.  Yes. It's very interesting.	ā.	She's an enginee They're both 61.
1. 2. 3. 4. 5. Ma. 2.	What is your name  My name is Mayumi Tanaka.  I'm 29 years old.  No, I'm not. I'm single.  I'm a banker.  Yes. It's very interesting.  atch each question to an answer. Write the letter.  How old are your grandparents?	a. b.	She's an enginee They're both 61. Yes, it is.



# Lesson C GRAMMAR AND VODABULARY

Unscram	able the sentences and questions.
<b>1.</b> is h	not a country Mexico Massia shirt sectors?
	a country is the wet
	nent. big Asia a is
	audi Arabia country is dry
	co South America in isn't
Read the	e answers. Write the questions.
	Baliza a hi a agustum.
	the contract of the contract o
	? Yes, it is. It is a very wet country.
	No, it isn't. It's in South America.
	Yes, it iş. It's a very cold country.
5	Yes, it is. It's a very dry country.
<b>Complet</b>	e the conversation.
Fernand	o: Where do (1) come from, Galina?
	I'm (2) Moscow.
	o: Moscow is in (3), right?
	Yes, it is.
Fernand	o: So, tell me about Russia, Galina.
Galina:	Well, it's in (4)
	o: (5) Russia a cold country?
Galina:	
Make a r	new conversation about your city and your country.
Brandon	
You:	
Brandon	is ininght?
You:	Yes, it is.
	: So tell me about
You:	It's in
i ou.	IX V III

# Farmers of the World



Adriano is from Brazil. He is thirty-four years old. He's married with two children, a son and a daughter. Adriano and his wife grow coffee. Their coffee is very, very good. It goes to countries in Europe and North America. The weather in Brazil is great for growing coffee. It is always hot and wet.




Yong-Jun is from Korea. He is twenty-three years old. He is married with one young daughter. Yong-Jun is a farmer, too. He is not a coffee farmer. He is a rice farmer. The rice is for his family and for people in Seoul. The weather in Korea is good for rice. In summer, it is hot and wet. In winter, it is cold and dry.

4057-5000						,
100	Circle	T for	fur.	- E	4	E-1-
501	Unicie	1 1()[	ITHE	Or F	tor	Talca
Section 2	911 010	. 101	uuu	01,1	101	laist.


1.	Adriano is from Brazil.	Т	F
2.	Adriano is married.	Т	F
3.	Adriano grows rice.	Т	F
4.	His coffee goes to Europe.	Т	F
5.	Hot, wet weather is great for growing coffee.	Т	F
6.	Yong-Jun is from Seoul.	Т	F
7.	Yong-Jun is single.	Т	F
8.	Yong-Jun grows rice.	T	F
9.	His rice goes to North America.	T	F
10.	Summer is hot and dry in Korea.	T	F

This in Antonio. Write about Antonio. Use the words in the box.



## Review

Solve the crossword puzzle using vocabulary and grammar from this unit.



Across	
2.	It isn't interesting. It's
	•
3.	
4.	Seoul is in
	The United Kingdom is in
·	
8.	Africa is a
9.	Buenos Aires is in
11.	Beijing is in
12.	It isn't big. It's
13.	He's a taxi
Down	
1.	Brazil is in
	(2 words)
5.	It isn't dry. It's

Complete the description with words from the box.

Ruth is forty-three years old. She (1) \_\_\_\_\_ from Zambia.

Zambia is (2) \_\_\_\_\_ Africa. It's (3) \_\_\_\_\_

small country. The weather is hot and (4) \_\_\_\_\_ in the

summer. Ruth is a (5) \_\_\_\_\_\_. Her (6) \_\_\_\_

is interesting. Ruth is married with two young children.

Write a description of a friend. Use words from the unit.



11. It isn't hot. It's \_

10.

**7.** I'm 19 years \_\_\_\_\_.

She's \_\_\_\_\_ engineer.

# HOUSES AND APARTMENTS

# Lesson A GRAMMAR AND VOCABULARY

Label the pictures. 7. 6. 8. Complete the conversation. Circle the correct option. Realtor: This house isn't big, but it's very nice. (1) (There is | There are ) two bedrooms, and (2) (there is | is there ) a nice living room. Mr. Chang: (3) (There are | Are there ) closets in the bedrooms? Yes, (4) (there is | there are ). And (5) (there are | there is ) a big kitchen. Realtor: Mr. Chang: That's good. (6) ( Is there | there is ) a garage? No. (7) (there is | there isn't). But (8) (there is | there isn't) a beautiful garden. Realtor: Write questions using the words given. Then write answers about where you live. 1. (two bathrooms) \_ Are there two bathrooms in your house? Yes, there are. OR No, there aren't. 2. (a garden) \_\_\_\_ 3. (a living room)

4. (closets) \_\_\_\_\_

## Lesson B TRAMMAR AND VOCABULARI

Change the sentences. Make them plural.

1. There is *one* bedroom in his apartment. (two)

There are two bedrooms in his apartment.

- **2.** There is *one* closet in my house. (three)
- **3.** There is *one* bathroom in her house. (two)
- **4.** There is *one* garage in their house. (two)

Say the plural words from exercise A. Write them in the correct column.

Ends in /s/ sound	Ends In(/2/2000)	Enus in /iz/ sound	
			2006,2000
			A WYTHERE IS SET ANYTHING



- 1. a. bedrooms There are ten bedrooms in this house.
  - **b.** bathrooms
  - c. closets
  - d. garage \_\_\_\_\_
  - e. swimming pool \_\_\_\_\_
  - f. (your own idea) \_\_\_\_\_






- 2. a. bedrooms
  - **b.** bathrooms
  - c. garden
  - d. living room
  - e. swimming pool \_\_\_\_\_
  - f. (your own idea) \_\_\_\_\_\_

# Lesson C GRAMMAR AND VOCABULARY


Label the things in the apartment.



			Infilm
Tarana da sana		n oktoom i	
4	sofa	, programme of the contract of	7

	**
0	
2	8





Look at the picture in exercise A. Complete the sentences with in, on, under, or next to.

1.	The dog	is	on	the sofa.
----	---------	----	----	-----------

Complete the conversation with in, on, under, or next to. Use each preposition once.

#### A: Where is my cell phone?

#### Complete the sentences about your house or apartment.

1 is next to	
--------------	--

# Lesson D READING AND WIRE INC.

# What's in Your Bedroom?



My name is Yoshi. I'm from Nagoya, in Japan. This is my bedroom. It's small, but there are two closets and a big window. There isn't a bed. There is a *futon*—it's a Japanese bed. The *futon* is in the closet during the day, but it is next to the window during the night. There is a small table for my books, but there isn't a chair. I sit on the floor.



I'm Jessie. I'm from Los Angeles, in the United States. My sister and I have a bedroom together. There are two beds. Her bed is next to the door, and my bed is under the window. There's a bookcase with many books and a lamp. The computer table and chair are next to my bed. Our bedroom isn't big, but it's very nice.

Check (	<b>√</b> )	all	the	correct	answers.
) NOOILO	( )	all	uic	COLLECT	allowers.

	Yoshi's neorno	n Jassie -	Tedboom
. There is a table.	<b>√</b>		<b>√</b>
There are two beds.	THE SECURITY FOR NO. MANAGEMENT	The state of mark on the party of	v
3. There are books.	A Approximately deposition in Applications and	makes. With any distributed in any property of the control of the property of the control of the	er algebri derminde kropped. Om a zo
I. It's small.	F. Betterman, gradetteppianners oper of		, mass 2,
5. The sisteman	Y M n North Spirit and a state amount on the	A TO SERVICE STATE OF THE SERV	Mark Marketon Co. Co.
There is a window.	State School School State Supplement	E CONTRACTOR OF ALLE	
*	"Manual C. Andr. ANN. Aren. region in	\$1.5 \$ \$11.00 to \$60.00 \$4.	


2 3	Draw a	picture	of your	bedroom.
-----	--------	---------	---------	----------

,		
	(	
	`	
 VA .	•	

Write about the	things in your be	droom.	
			,

## Review

Solve the crossword puzzle using vocabulary and grammar from this unit.



ross	
3.	The table is the dining
	room.
<b>5</b> .	The bookcase is the door.
	(2 words)
6.	"Are there windows in your
	kitchen?" "No, there"
7.	The car is in the
8.	There two armchairs in th
	living room.
9.	The stove is in the
10.	There a sofa in the living
	room.
11.	The bed is in the
12.	Is a coffee table in your
	living room?

D			
U	O	W	н

- 2. The flowers are \_\_\_\_ the table.
- 3. "Is there a TV in your bedroom?" "No, there
- 1. There are three bedrooms in 4. The books are in the \_\_\_\_\_.
  - **6.** I don't have a house. I have an

Complete the paragraph with words from the box.

This is my (1) \_\_\_\_\_iiving room \_\_\_\_\_. It's a (2) \_\_\_\_\_\_ room and (3) \_\_\_\_\_ a big window. (4) \_\_\_\_\_ two sofas and an armchair. The sofa is (5) \_\_\_\_\_ the window. (6) \_\_\_\_\_ a table. The table is (7) \_\_\_\_\_



# Lesson A GRAMMAR AND VOCABULARY

Unscrainble the possession	ole the possession	Unscramble the	
----------------------------	--------------------	----------------	--

1.	okbo	<b>b</b>	7.	gba	b
2.	kooptøbe	n	8.	syek	k
3.	yardinocti	d	9.	chatw	W
4.	ginr	<u>r</u>	10.	sssalge	g · ·
<b>5</b> .	lacknece	n	11.	kkaaccbp	<b>b</b>
6.	tallwe	W	12	nno	<b>n</b> n

Complete the sentences with this, that, these, or those. Use the hints in
parentheses.

1.	(far) That is my bag.	4.	(far) are my notebooks
2.	(near) are my glasses.	5.	(near) are my keys.
3.	(near) is my dictionary.	6.	(far) is my ring.

# Read the questions and complete the answers.

7. notebook \_\_\_\_

8. watch \_\_\_

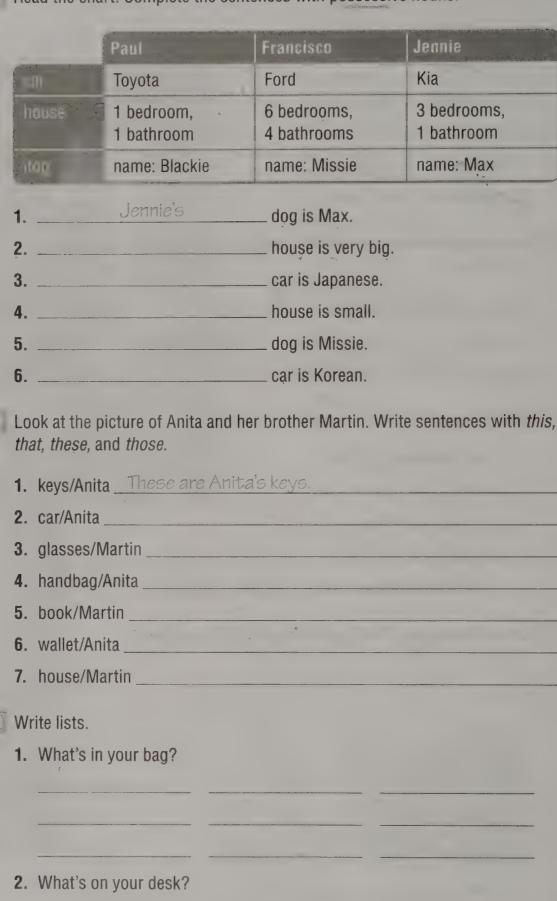
٠.	is that your backpack? No,
2.	Are these your glasses? Yes,
	Is this your pen? Yes,
	Are those your keys? No,
5.	Is that your dictionary? Yes,
	ok at the picture. Write questions with this, that, these, d those.
1.	keys
2.	dictionary
3.	books
4.	glasses
5	haa
U.	bag



# Lesson B GRAMMAR AND VOCABULARY



Read the chart. Complete the sentences with possessive nouns.





# Lesson C

Label the pictures.









1.













6. \_\_\_\_\_ 7. \_\_\_\_

Write short answers that are true for you.

- 1. Do you have a tablet?
- 2. Does your teacher have glasses?
- 3. Do your friends have tablets?
- **4.** Do you have a DVD player?
- 5. Do your father and mother have a camcorder?
- 6. Do you have a smartphone?

Complete the conversation.

Cherie:

(1) \_\_\_\_\_ you have a laptop?

Mia:

Yes, (2) \_\_\_\_\_\_ It's great. It's in my bag.

Cherie:

And do (3) \_\_\_\_\_ a tablet?

Mia:

Yes. This tablet (4) \_\_\_\_\_ music, games, and videos. It's really cool.

Cherie:

Wow! What about a camera? (5) \_\_\_\_\_\_a

camera?

Mia:

No. (6) \_\_\_\_\_\_ a cell phone. And

my tablet (8) \_\_\_\_ a camera, too.

#### Lesson D READING AND WRITING

# Special Possessions

Read about these special possessions.

#### Maite:

I have a very pretty necklace. It's my mother's necklace from Mexico. It's made of silver. My family is from Mexico, and the necklace is very old—about 100 years old! This necklace is my special possession.



#### Andy:

My special possession is a picture. All the members of my family are in the picture: my grandfather, my grandmother, my father, my mother, and all my brothers and sisters and their families. The picture is two years old. I have the picture in my living room now.

#### Bella:


I have one very special possession. It's my camera. It's new, and it's very small. It's a very good camera, and it isn't cheap! I take pictures of my friends and family. I always have my camera in my bag!



Circle <b>T</b> for <i>true</i> or <b>F</b> for <i>false</i> .				
1. Maite's family is from Mexico.	Т	F		
2. Bella's camera is small.	T	F		
3. Maite's necklace is made of gold.	T	F		
4. Andy's family is big.	Т	F		
5. Andy's picture is old.	Т	F		
6. Bella's special possession is a picture.	T	F		
Write these sentences again. Use capital letters a	nd punctuat	ion.		((
•		,		
Write about a special possession that you have. V it big or small? Why is it special?	Vhat is it? Is	it old or nev	w? Is	

## Review

Solve the crossword puzzle with grammar and vocabulary from this unit.



wn	
1.	My is
	English and Spanish.
2.	a DVD
3.	a small computer
4.	We a tablet.
5.	she have
	a car?
8.	"Is that your bag?"
	"No, it"
12.	Davida
	smartphone.

Do

A	C	ľ	O	S	S
	w	ш	w	w	<u>ب</u>

- 1. \_\_\_\_\_ you have a cell phone?
- 6. "Are these your glasses?" "No, they
- 7. My money is in my \_\_\_\_\_.
- 9. things you have

- **10.** "Do you have a camera?" "\_\_\_\_\_, I don't."
- **11.** That camera is \$20. It's \_\_\_\_\_
- 13. "Do you have a car?" "\_\_\_\_\_, I do."

Complete the paragraph with words from the box.

My sister (1) \_\_\_\_\_\_ a smartphone and an MP3 player

(2) \_\_\_\_\_ I don't. My brother is a banker. He has a smartphone,
a laptop, (3) \_\_\_\_\_ a tablet. I don't have a smartphone, an MP3

player, a laptop, (4) \_\_\_\_\_ a tablet! I only (5) \_\_\_\_\_
an old cell phone.

Write about what possessions you and your family have. Use words from the unit.

# Lesson A GRAMMAR AND VOCABULARY

What time do you do these things? Write sentences.

- What time is it? Write the time.
  - 1. 4:45 It's a quarter to five. 4. 9:15


I start work at eight o'clock.

- 3. 7:30 6. Now







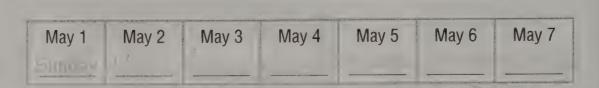


- Complete the time expression by writing the correct word: in, on, at, every.
  - 1. I take a nap \_\_\_\_\_\_ afternoon.
  - 2. Sara has English class \_\_\_\_\_ nine thirty.
  - 3. I do my homework \_\_\_\_\_ the evening.
  - 4. We don't work \_\_\_\_\_ Sundays.
  - 5. I get up \_\_\_\_\_ a quarter to eight.
- Write the verb. Remember -s for he and she.
  - 1. I \_\_\_\_\_ up every day at six o'clock.
  - 2. He \_\_\_\_\_\_ a shower every morning.
  - **3.** They \_\_\_\_\_ work at eight thirty in the morning.
  - **4.** She \_\_\_\_\_ lunch at one o'clock at school.
  - work at seven o'clock in the evening. **5.** My father \_\_\_\_\_
  - to bed at eleven o'clock.
  - 7. My baby \_\_\_\_\_\_ a nap in the afternoon.

# Lesson B A AR AND VOCABULARY

THE TOTAL STATE OF THE TOTAL STA

Write the days on the calendar.



Look at the information. Write questions and answers.

	Minhael
job	chef
get up	10:00
start work	11:00
eat lunch	4:00
finish work	9:00
go to bed	1:30



#### Michael

1.	(job) What's his job?			
	He's a chef.			
2.	(get up) <u>************************************</u>			
	He wts upat en oclock.			
3.	(start work)	?		
4.	(eat lunch)	?		
5.	(eat dinner)	 ?		
6.	(finish work)	·		
7.	(go to bed)	?		

## Lesson C GRAMMAR AND VOCABULARY

1 meet	A make		
	<ol> <li>make</li> <li>go to</li> </ol>		d. clients
3. talk		<b>b.</b> to meetings	e. reports
		,	f. to people on the phone
Write questions and	answers about these peop	ole's jobs.	
	<b>Dennis and Susan</b> flight attendants	Melissa   doctor	
1. travel	yes	no	
2. talk to people	yes	yes	
3. go to meetings	no	yes	
Dennis and Susan		Melissa	
1. Do Dennis and	Susan travel?	2 1	· . <b>?</b>
Yes, they		: I	· · · · · · · · · · · · · · · · · · ·
2		? 2.	?
		: £	· · · · · · · · · · · · · · · · · · ·
3			
J		? 3	?
Write sentences abo	ut what you do. Use <i>some</i>	times, always, or never.	
1. (check my e-mail	in the morning)		
			J
2. (go to meetings)			
3. (travel)			
. (make photocopie	es)		
i. (write reports)			•

# A Dog's Work

Read the article. Write the number of the picture.



Dogs look for bombs. They also look for dangerous things in people's bags. It's a hard, dangerous job for people, but it's easy for dogs. *Picture* 



Dogs work on farms. They help the farmers with the animals. Their working hours are very long, and their salary is \$0. *Picture* 



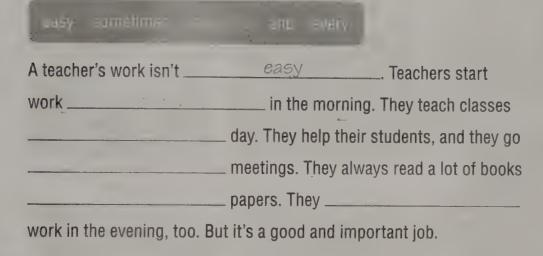
Dogs help blind people. They go to meetings with people. They go to the bank with people—they help with many things every day. *Picture* 


Dogs like work. For a dog, a job is interesting and important.

Circle T for true or F for false.		
1. Dogs help people at meetings.	7	F
2. Dogs sometimes work with animals on farms.	J	F
3. Dogs sometimes do dangerous work.	. T	F
4. Dogs have a salary.	Т	F
5. Dogs like their jobs.	Т	F
6 Form dogs don't work land have	_	

**6.** Farm dogs don't work long hours. 7. Dogs look for dangerous things. 8. Dogs' jobs aren't important.

Complete the sentences.








### Review

Solve the crossword puzzle with grammar and vocabulary from this unit.



Across			
2.	I get up seven o'clock.		
3.			
5.	I a nap in the afternoon.		
6.	time do you start work?		
9.	i travel for my job.		
12.	I to bed at eleven o'clock.		
Down			
1.	At work, I clients.		
2.	things that you do		
4.	I see my friends Saturdays.		
7.	I dinner with my family.		
8.	· · · · · · · · · · · · · · · · · · ·		
	I finish work at five		
	I take a shower day.		

Complete the paragraph with words from the box.
My mother gets up early (1)every aay ( She's a nurse and she (2) work at 7:30 a.m. She (3)
takes a shower (4) night, and shie goes to
(5) at 10 o'clock (6) the evening.
She likes her job. At work, she (7) to people every day, and
she sometimes (8) reports.
Write about your, or someone in your family's, daily activities. Use words from the unit.
,

### Lesson A MAMMAR AND VOCABLE ARV

Label the pictures.




are recognition for all in the part of the destroying from the argentian Kot and the movie the story

Write directions to a place near your school.

There's a/an \_\_\_\_\_ near my school. \_\_\_\_\_

### Lesson B GF MAR AND VOCABULARY

Look at the map. Complete the conversations.





You are at the Diamond Hotel. You need a post office.	
You: Is there a post office near here?	
Receptionist: Yes, there is. It's on (1)	next to
<b>You:</b> How (3) get there?	
Receptionist: Leave the hotel and turn (4)	Walk
(5) It's on the corner of (6)	
and (7)	
and (7) you for your help.	
Receptionist: You're welcome.	
You are at the museum. You need a bank.	
You: (1) near here?	
Employee: Yes, there is. It's on the corner of (2)(3)	and and
You: How do I get there?	
Employee: Leave the museum and (4)	left then right.
Walk (5) It's across from (6)	
You: Thank you.	
Employee: You're welcome.	
You are at the tourist office. Use your own idea.	
You are at the tourist office. Use your own idea.  You: Is there	?
Employee:	
You:	
Employee:	
You:	

### Lesson C

Label the symbols for transportation.











Read the chart. Complete the sentences with the correct form of *have to*.

To the simort		bngs	
train	50 minutes	\$9	1 bag
subway (change one time)	1 hour 20 minutes	\$3	1 bag
taxi	20 minutes	\$35	2 bags
airport shuttle bus	1 hour 30 minutes	\$12	2 bags
bus (change two times)	3 hours	\$8	1 bag
rental car	30 minutes	\$79	5 bags

1. Mr. Davis has four bags. He \_\_\_\_\_ rent a car.

2. Teresa needs to be at the airport in one hour. She has two bags. She \_\_\_\_\_\_ take a taxi.

3. On the subway, you \_\_\_\_\_ change one time. If you take the train, you

\_\_\_\_\_change.

4. Jeff doesn't have much money. He \_\_\_\_\_\_ take the bus.

5. Lina can take the bus to the airport. She \_\_\_\_\_ get there quickly.

**6.** Hassan needs to be at the airport in two hours. He has two bags. He \_\_\_\_\_\_ take the airport shuttle bus.

Write three places in your city. Then write sentences about transportation to them from your school.

2. Place:

Transportation: \_\_\_\_\_\_\_

3. Place:

Transportation: \_\_\_\_\_

# My Travel Diary:

Japan

Read the diary of a trip. Write the dates by the pictures.

> August 1 | come to Tokyo. I'm in Japan for two weeks. It's beautiful, but it's so expensive! I want to visit many cities. In Tokyo, I take the subway. It's very fast.

August 4 I walk up Mount Fuji with my Japanese friends. It's very cold at the top, but beautiful.

August 6 I take a very fast train to Osaka. In Osaka, I visit the Museum of History and the aquarium. They're very interesting.

August 10 I go to Shikoku Island on a boat. Shikoku is green and beautiful.

August 13 I take the night bus to the city of Fukuoka. The bus is very cheap, so I have money for dinner in a nice restaurant.

August 15 Today is my last day. I take a shuttle bus to the airport. Goodbye to Japan!

















Circle T for true or F for false.

1.	The man is in Tokyo for two weeks.	Т	F
2.	The subway in Tokyo is fast.	Т	F
3.	The man goes to a nice restaurant in Osaka.	Т	F
4.	He takes a train to Shikoku.	T	F
5.	The bus to Fukuoka is cheap.	Τ .	F
6.	He takes the bus to the airport.	Т	F



Write your itinerary for a trip you want to take. Use-first, next, then, and finally.

My Destination:

August 1

August 6

August 10 \_\_\_\_\_

August 13 \_\_\_\_\_








### Review

Solve the crossword puzzle with grammar and vocabulary from this unit.



ח	own	
	UWII	

- 1. Ask questions at the tourist \_\_\_\_\_.
- 2. Shop at a \_\_\_\_\_
- **4.** Take the \_\_\_\_\_ bus to the airport.
- 7. The hotel is \_\_\_\_\_ from the bus station.
- 8. The movie theater is \_\_\_\_\_ the museum and the post office.
- 9. The train \_\_\_\_\_ is on National Avenue.

A	C	r	0	S	S
---	---	---	---	---	---

- **3.** Walk two \_\_\_\_\_.
- 5. You \_\_\_\_\_ to take the subway.
- 6. It isn't expensive. It's
- 11. Eat dinner in a \_\_\_\_\_.
- **12.** \_\_\_\_\_ the street
- 13. It's \_\_\_\_\_ the corner of King Street and Southern Avenue.

Write an itinerary for a touris	st in your country. Use words from the unit.	
	,	

### Lesson A GRAMMAR AND VOCABULARY

Label the activities.



Write sentences about some of the people in exercise A.

1.	He and the TV
0	
<b>Z</b> .	
3.	
4	
_	

- Match the questions and answers.
  - 1. What are you reading? \_\_\_\_
  - 2. Are they going for a walk? \_\_\_\_\_ b. Yes, she is.
  - 3. What is Brandon doing? \_\_\_\_
  - 4. Is Sara cooking lunch? \_\_\_\_
  - 5. Where are you going? \_\_\_\_\_
- a. No, they aren't.
- c. I'm going to my computer class.
- d. I'm reading an interesting book.
- e. He's watching TV.

## Lesson B GRAMMAR AND VOCABULARY

	Match the telephone expressions to the situations.						
	1.	C	an I leave a message?	a.	You can't hear the caller.		
	2.	C	ould I call you back?	b.	You are busy and can't talk.		
	3.	W	/ho is speaking, please?	C.	You don't know the caller.		
	4.	S	orry, could you speak up?	d.	The person you are calling is not available.		
	Co	omp	plete the telephone conversations wi	ith e	expressions from exercise <b>A</b> .		
,	1.	A:	Hi! How are you? What are you do	ing	?		
		B:	I'm cooking.				
		A:	Sure, I'm at home. Call me later.		,		
	2.		Good afternoon. Can I speak to Mr.				
		B:	1111				
		A:	Guey Lan Wu.				
			I'm sorry, Mr. Li is not here.				
		A:					
		B:	Yes, of course.				
	Со	mp	lete the telephone conversations. W	rite	the verbs in the correct form.		
			Hi! What _are you doing (yo		1 1		
	••		(l/go) to the				
			OK. Thanks!	1110	with Alia. Come with us:		
	2.	A:	Hi. How are you?				
			Oh, hi. Can I call you back?	:	(I/watch) TV		
		A:	Sure, but call me on my cell phone for a walk.		(we/go)		
	3.	A:	Hi. I'm at the supermarket. A state of the supermarket.	1	(you/cooking)		
		B:	Yes, Buy ric	e, p	lease.		

A: OK. Bye!





### Lesson C GRAMMAR AND ARREST REPORT OF THE PROPERTY OF THE PROP

Label the sports.

solver and swinter







3.











5. \_\_\_\_\_

6.

7. \_\_\_\_\_

8.

Write sentences about these things in your notebook. Use can or can't.

Complete the e-mail with can, can't, or can you.

Dear e-pal,

Hi! It's nice to meet you. My name is Laura Rios. I'm from Miami, Florida, in the United States.

I \_\_\_\_\_ speak English and Spanish. We \_\_\_\_ write e-mails in Spanish if you like.

I love sports. I \_\_\_\_\_ play tennis, golf, and soccer. \_ \_\_\_ play any sports? I also like

music. I \_\_\_\_\_ play the guitar, but I \_\_\_\_\_ sing because it's too difficult. I like food, but

cook very well. I can only make sandwiches. \_\_\_\_cook?

Please write me an e-mail!

Your friend,

Laura

# A Special Race



This man works in a café. He is a waiter. Now he is in a special race. He is walking and carrying a tray of water!

Every year, in Paris, France, there is a race for café waiters. They walk 8 kilometers (5 miles) in the streets of Paris. They carry a tray of drinks. The rules are simple: The waiters can't run—they can only walk. They can't drink the drinks. And they can't drop their tray.

More than 500 people are in the race, and many other people watch the race.

Sometimes, waiters come from other countries to be in the Paris race. There are also waiters' races in different cities around the world, like Washington D.C., Sydney, and London.

Read the article. Circle T for true and F for false. Correct the false sentences.


1. The race is in <del>England</del> .	T	(F) France
2. The race is for café waiters.	T	F
3. The waiters run in the race.	Т	F
4. The race is in the street.	T	F
<b>5.</b> The race is 5 kilometers.	T	F
<b>6.</b> There are more than 500 people in the race.	Т	F
7. Waiters come from other countries for the race.	T	F
8. There are now races in other countries.	Т	F

Read the questionnaire. Write sentences about you and someone in your family, or a friend.

*	Jason	You
LOOK DOWN ガラスの床 /150m	I can speak Japanese and English. I can speak a little Spanish.	
sports	I can swim, and I can play tennis. But I can't play soccer.	
cooking	I can make sandwiches. But I can't cook.	
art	I can draw a little, and I can take photos. I can't paint.	

### Review

Solve the crossword puzzle with vocabulary and grammar from this unit.



Α	n	pe.	n	0	C
	UЛ		u	<b>~</b> 1	<b>•</b>

- 3. No, I \_\_\_\_ play football.
- **5.** She's \_\_\_\_\_ to music.
- 9. Can you \_\_\_ golf?
- **10.** Can you \_\_\_\_\_ skate?
- **11.** We're \_\_\_\_\_ TV.
- 12. "Can they ski?" "Yes, \_\_\_\_\_." (2 words)

### Down

- **2.** "Are they cooking?" " No, \_\_\_\_\_." (2 words) **7.** They're \_\_\_\_\_ for a walk.
- **3.** \_\_\_\_\_ you play soccer?
- 4. I'm \_\_\_\_ the guitar.
- 1. "Is he reading?" "Yes, \_\_\_\_\_." (2 words) 6. "Can you swim?" "No, \_\_\_\_." (2 words)

  - 8. \_\_\_\_\_ is he going?
  - 11. \_\_\_\_ are you doing now?

Complete the e-mail with words from the box.

Hey, Kris! How are you? What (1) \_\_\_\_\_\_ you doing? I'm

(2) \_\_\_\_\_ to some really

cool music. (4) \_\_\_\_\_\_ you play the guitar?

I (5) \_\_\_\_\_\_ sing :) .

Call me later!

Nuri

Write an e-mail to a friend about what you are doing now and what you can or can't do. Use words from the unit.

### Lesson A GRAMMAR AND VOCABULARY


Label the clothes in the picture.



Unscramble the colors.

1.	dre	 	

- 2. tehiw \_\_\_\_\_
- 3. calkb \_\_\_\_
- 4. norbw
- 5. lowley \_\_\_\_
- 6. naogre
- **7.** nerge \_\_\_\_\_
- 8. uble \_\_\_\_\_



Complete the conversation with the words in the box.

### try subid of soldres or many

Customer: Do you have any blue \_\_\_\_\_?

Sales Assistant: Yes, we do.

Customer: \_\_\_\_\_ I see them, please?

Sales Assistant: Sure.

Customer: These look nice. Could I \_\_\_\_\_\_ them on?

Sales Assistant: Yes, \_\_\_\_\_\_. What size?

Customer: \_\_\_\_\_\_, please.

Write a new conversation. Use your own ideas.

Customer: Do you have any \_\_\_\_\_\_?

Sales Assistant: \_\_\_\_\_

Customer: \_\_\_\_\_

Sales Assistant: \_\_\_\_\_

Customer:

Sales Assistant:

Customer:



### Lesson B DIAMAN AND VOLABULANCE

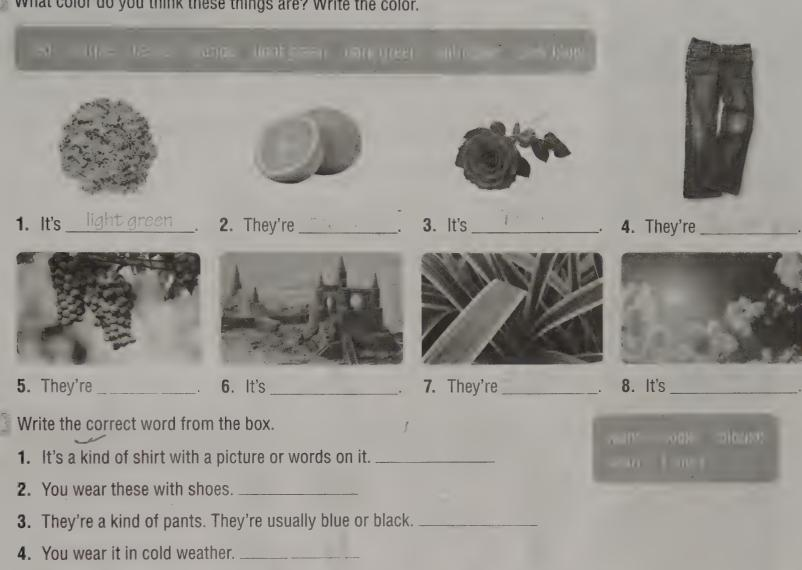
Unscramble the questions and statements. 1. size you are what 2. price \$29.99 sale is the \_\_\_\_\_ 3. it is much how \_\_\_\_\_ 4. have in you this do red 5. \$29.99 that's total Match the questions to the answers. Write the letter. 1. Do you have this in blue? \_\_\_\_\_ a. Yes, I'm looking for a hat. 2. How much is it? \_\_\_\_\_ **b.** I'm a 10. 3. Can I help you?\_\_\_\_\_ **c.** I'll pay by credit card. 4. What size are you? \_\_\_\_\_ d. Yes, we do. **5.** Do you want to pay by cash **e.** The sale price is \$19.99. or credit card? Complete the conversation with expressions from the box. Sales assistant: (1) \_\_Can imply: Customer: Yes, (2) \_\_\_\_\_ a black jacket. Sales assistant: OK. (3) Customer: I'm an 8. Sales Assistant: OK, here you are. Customer: (4) Sales Assistant: (5) \$49. Customer: Can I try it on, please? Sales Assistant: Of course. Customer: It fits great. I'll take it! Sales Assistant: OK. (6) Customer: Cash. Sales Assistant: OK, (7)\_\_\_\_\_\_. Thank you very much.

Customer: Thank you.



### Lesson C GRAMMAR AND VOCABULARY

What color do you think these things are? Write the color.





- 1. black jeans I don't like black jeans.
- 2. casual clothés \_\_\_\_\_
- 3. T-shirts with words
- 4. sneakers \_\_\_\_\_


Write sentences with the verbs. Use your own ideas.

5. It's a kind of shirt for women.

- **1.** (love) \_\_\_\_\_
- 2. (like) \_\_\_\_\_
- **3.** (don't like) \_\_\_\_\_
- 4. (hate) \_\_\_\_\_

## Your Fashion Store

Read the information from the Web site. Write the number of the picture that matches each description.



- a. You look casual in a T-shirt, jeans, and black jacket. All for just \$175. Picture \_\_\_\_\_
- b. On cold winter days, you need these pants with a sweater and a scarf. Only \$85. Picture \_\_\_\_\_
- c. We have this coat and dress in five great colors. Just \$125. Picture
- d. The pants, shirt, jacket, and tie look great at your office. On sale for \$250. Picture \_\_\_\_\_
- e. Wear this blouse and pants to your next party. Only \$99. Picture
- f. This dress and shoes are perfect for a hot summer day. Just \$79. Picture \_\_\_\_\_

Look at the pictures and complete the descriptions with words from the box.




Picture 1. Toni is wearing (1) \_\_\_\_\_casual \_\_\_ clothes. She '

(2) dark blue jeans and a gray (3)

I think she's going (4) \_\_\_\_\_\_ very comfortable.

Picture 2. Max is wearing (6) \_\_\_\_\_ clothes. He's wearing (7) \_\_\_\_\_ pants and a (8) \_\_\_\_ blue sweater. I think he's going to a restaurant with his family. He looks (9)

Write a description of a friend or family member. Use the questions to help you:






Toni



Max

### Review

Solve the crossword puzzle with vocabulary and grammar from this unit.



Down

Acr	oss A	
	5.	open the window, please? (2 words
	9.	Yes, of
	10.	Can I on these shoes?
	11.	A sales works in a store.
	12.	Yellow and white are colors.

# He is paying for his clothes by credit \_\_\_\_\_\_. a shirt for women You wear a \_\_\_\_\_ in cold weather. It isn't light blue. It's \_\_\_\_\_ blue. make something different I like T-shirts a lot. I \_\_\_\_\_ T-shirts. She's \_\_\_\_\_ a dress.

8. Jeans and T-shirts are \_\_\_\_\_ clothes.

13. I don't like ties. I \_\_\_\_\_ ties.

Write a description of what you are wearing now and say what clothes you love, like, dislike, and hate. Use words from the unit.

,

### Lesson A G

Label the food in the pictures.



Complete the sentences with some or any.

- 1. Please buy \_\_\_\_\_ ice cream at the supermarket.
- 2. Do you have \_\_\_\_\_ fruit juice?
- 3. There isn't \_\_\_\_\_ pasta.
- 4. Do you want \_\_\_\_\_ coffee?
- **5.** There is \_\_\_\_\_ chocolate cake in the refrigerator.
- 6. Is there \_\_\_\_\_ salad.
- 7. Can I have \_\_\_\_\_tea, please?
- 8. I can't make a cake. We don't have \_\_\_\_\_ eggs.

Complete the conversation with some or any.

Waiter: Good morning.

Customer: Could I have \_\_\_\_\_ tea, please?


Waiter: Sure.


Customer: Do you have \_\_\_\_\_ chocolate cake?

Waiter: No, I'm sorry. We don't have \_\_\_\_\_chocolate cake. We only have strawberry cake.

Customer: OK, I'll have \_\_\_\_\_ strawberry cake.

Write a new conversation. Use foods you like.






- 1.\_\_\_\_\_\_\_
- 2
- 3.



- 4. \_\_\_\_\_
- 5. \_\_\_\_\_
- 6. \_\_\_\_\_
- 7. \_\_\_\_\_
- 8. \_\_\_\_\_



- 9. \_\_\_\_\_
- 10. \_\_\_\_\_\_
- 11. \_\_\_\_\_
- 12. \_\_\_\_\_.



### Lesson B GRAMMAP AND VOCABULARY

		y! Decide who to invite. Yo ree famous people.	ou can invite three
	Classmates Co.		
	1		
CON YOU	Famous People		
S. C.	1		
The state of the s	3.		
What food will you serve? U	lse foods from Lesson A		
	056 10005 110111 Le55011 <b>A.</b>		
Menu Food:		Drinks:	
1.	1.3.5.6		
		3	
4	0	·	
Myita a abanning list for the	adiaman manka lilaa aasaa		
Write a shopping list for the			some loaf of bottle of
1.			Min of alternat has at
2.			
3.	,		
J			
Complete the invitation.			
You're invited!			
Please come to a dinner party	at my house! The party is	s on	(date),
at	(time). N	My address is	,
and my phone number is See you then!			•
	(your name	e)	

## Lesson C

What's on the table? Write the item in the correct column.

Gorne recore	Нокозаний прина
	some milk



What's in your refrigerator now? Write eight things. Label them C (co	ount noun) or <b>NC</b> (non-count).
	Non-American St. C. Control of the C
Write questions. Use how much or how many.	
1. She needs some oranges.	
·,	
2. I eat a lot of meat.	
3. He drinks a lot of coffee.	
4. She eats fruit.	•
5. We need some eggs.	
6. I drink a lot of tea.	

# Happy Birthday!

Read the article.







pie

soup

noodles

Birthday food is different in different countries.

In the United States, people eat cake at birthday parties. They sing and make a wish. They sometimes eat ice cream with the cake.

In Russia, people also have birthday parties, but they don't eat cake. They eat a special pie for their birthday. The pie says "Happy Birthday" on it.

In the Philippines, people eat birthday cake. They also eat pasta on their birthday—special long noodles so they will have a long life.

In Korea, all people have their birthday on New Year's Day. They eat special rice-cake soup on January 1, and they are one year older!

Check ✓ the correct column for birthday foods in each country.

	United States	Russia	Philippines	Korea
cake				
soup				
pie	J.			
ice cream	A Marie Mari			
pasta				







Circle	Ť	for	true or	F	for	false.
--------	---	-----	---------	---	-----	--------


1.	In the United States, people eat pie and cake on their birthday.	Т	F
2.	It says "Happy Birthday" on the rice cakes in Korea.	T	F
3.	In the Philippines, they eat long noodles on their birthday to live a long life.	Т	F
4.	In Korea, some people have their birthday on New Year's Day.	Т	F

Write the paragraph again. Add capital letters and punctuation.

rite about your birthday.	b1 / .	

### Review

Solve the crossword puzzle with vocabulary and grammar from this unit.



4.	A is cold vegetables.
5.	Steak and hamburgers are two
	kinds of
- 7.	l like cake.
11.	There's milk in the
11.	
40	refrigerator.
12.	Oranges and apples are two
	kinds of
13.	How oranges do you
	need?
own	
1.	How tea do you drink?
2.	There's cake for
6.	Could I have some water,
	?
8.	A diet has a lot of fruit
	and vegetables.
9.	I love cake and ice
10.	A is a list of all the
	food in a restaurant.
14.	We don't have coffee.
	vegeta iliiz umasuti
	have the cream old

3.

Fruit\_

drink.

is my favorite

	Complete the para	graph with words from the box.		vegetaning dossert
		Day in the United States, we (1)		h we ide cream pla
	a special dinner. W	/e eat roast turkey with a lot of (2)	B	
	For (3)	, we have pumpkin or p	ecan	
	(4)	and (5)	It is always	
	a very big meal; th	ere is a lot of food!		
4	Write about what y	you eat when it is a special occasion	in your country. Use w	ords from the unit.
				•

### Lesson A

Label the body parts.




10. \_\_\_\_\_

11. \_\_\_\_\_

12.

Write the adjective in the correct box.



Write the name of the problem.

1. My chest hurts. I have a \_\_\_\_\_

2. My head hurts. I have a \_\_\_\_\_

3. I feel very hot. I have a \_\_\_\_\_

4. My stomach hurts. I have a \_\_\_\_\_

5. My back hurts. I have a \_\_\_\_\_

Answer the questions.

1. How do you feel today? \_\_

2. How does your friend feel today? \_\_\_\_\_

3. How does your teacher look today? \_\_\_\_\_

4. Does your friend look tired today?

### Lesson B GRAMMAR AND VOCABULARY

Label the health problems.

2001 DODENIE TOUTELON Long House House











1. \_\_\_\_\_ 2.

2. \_\_\_\_\_

3. \_\_\_\_\_

4.

5. \_\_\_\_

- Read the descriptions. Then write the health problems from exercise A.
  - 1. John plays football. He doesn't feel good. His back hurts terribly.

He has \_\_

2. Elena doesn't feel good. She has a cough and a sore throat. She has a fever, and she feels very tired all day.

She has

3. Marcus can't talk. He can eat ice cream and fruit, but he can't eat hot food because it hurts a lot.

He has \_\_

4. Annie is going to the dentist now. Her tooth hurts a lot. She takes some pain reliever, but it doesn't help.

She has \_\_\_\_\_

5. Lynn works on the computer all day. She has sore eyes and her head hurts.

She has

Read the conversation out loud. Underline the stressed syllables of the important words.

**Doctor:** How are you today?

Patient: I have a terrible stomachache.


**Doctor:** Where does it hurt?

Patient: Right here.

**Doctor:** I need to examine you.

### Lesson C GRAMMAR AND VOCABULARY

Write the correct verb from the box. You can use some verbs more than once.



1		÷	^	bed	a
L	ш.	U	U	Det	u

**2.** \_\_\_\_\_ a doctor

3. \_\_\_\_\_some pain reliever

**4.** \_\_\_\_\_ down

5. \_\_\_\_\_ cough medicine

**6.** \_\_\_\_\_ a dentist



Write advice for these problems. Use your own ideas with should or shouldn't.

1. Your friend says, "I have a toothache."

Advice: You

Advice:

Advice:


2. Your friend says, "I have a sore throat."

Advice:

3. Your friend says, "My knee hurts."

4. Your friend says, "I have a backache."

5. Your friend says, "I feel very tired."



Unscramble the sentences in the conversation.

Young-Mi: I have a fever and a headache. (should / do / what / I) \_\_\_\_\_\_

Susan: (go / you / home / should)

Young-Mi: (go / should / to / I / English / class)

Susan: (you / no / shouldn't) (you / to / bed / go / should) \_\_\_\_\_



### Lesson D

Read the article.

## What You Should Know About the Flu

Many people are very afraid of influenza, or flu, but there are many different kinds of flu. They are different every year. Some are terrible, and others are not very bad. Some kinds can go from animals to people. And some kinds of influenza kill many people—50 million people from 1918 to 1920!

There are some easy things you can do to prevent flu.

- · You should always cover your mouth when you cough.
- · You should wash your hands many times every day. You shouldn't touch your face.
- · A cough is a symptom of the flu. People with a bad cough shouldn't go to work or to school. They should stay home. They should call a doctor if they feel very sick.

You should do these things to stay safe during a time of flu.

#### Circle T for true or F for false.

1. There are two kinds of flu.	Т	F
2. The flu is the same every year.	T	F
3. The flu was very bad in 1918.	T	F
4. Washing your hands can prevent the flu.	Т	F
5. Touching your face can prevent the flu.	Т	F
<b>6.</b> People with the flu should stay home.	Т	F






0	Write four things you can do  To prevent a toothache	to prevent a toothache.  you should brush your tee	oth throatimes
	- J	you should brush your bee	sui unree umes
	Complete the paragraph with	should or shouldn't.	
	Here are some remedies for a	headache. You	take pain
	reliever. You	listen to music, and you	
	watch TV. You	go to bed and sleep. If th	ne headache
	doesn't stop, you	go to the doctor.	
	Write about remedies for a di	fferent health problem.	



### Review

Solve the crossword puzzle with vocabulary and grammar from this unit.



### **Across**

- 1. a short word for "influenza"
- **2.** You have ten \_\_\_\_\_ on your hands.
- 4. She has a \_\_\_\_\_ throat. It hurts a lot.
- 6. Doctors look at their patients. They \_\_\_\_\_ them.
- 7. You have a cough. You \_\_\_\_\_ take cough medicine.
- 8. I have a headache. My head \_\_\_\_
- 9. What's the \_\_\_\_\_ with her?
- 10. You have a cold. You \_\_\_\_\_ go to school.

#### Down

- 1. I feel very hot. I have a \_\_\_\_\_.
- **2.** | \_\_\_\_\_ tired.
- 3. My stomach doesn't feel good. I have
- **5.** I feel very, very good. I feel \_\_\_\_\_.
- **6.** You have two \_\_\_\_\_ on your head.
- 7. a sign that you are sick

### Lesson A GRAMMAR AND VOCABULARY

Match the correct sentence with each picture.













Write questions and answers with be going to about people's weekend plans.

			Mr. and Mrs. Kim	you
have a family meal	no	yes	yes	
travel	yes	no	yes	
go to the movies	yes	no	no	

1. What is Daniel going to do this weekend? He isn't going to have a family meal. He's going to \_\_\_\_\_. He's \_\_\_\_\_.

2. (Mary) \_\_\_\_\_

**3.** (Mr. and Mrs. Kim) \_\_\_\_\_

**4.** (you)







### Lesson B

Read the article and write about Marit's holiday plans.

My name is Lars. I'm from Oslo, in Norway. We have lots of holidays. Norway's Independence Day is May 17. It's our national holiday. I'm going to wear Norwegian clothes. We always sing Norwegian songs and walk around the city with Norwegian flags.

Jonsok is a Norwegian summer holiday. It's on June 23. We usually make a big fire and sing all night. I'm not going to go to bed!

Christmas is a Norwegian winter holiday. It's on December 25. We like to have a big family meal. We're going to make special cookies and cakes. And I give presents to my family and friends.

1.	On May 17, he's going to wear Norwegian clothes.
2.	He's going to
	He
4.	On June 23,
<b>5</b> .	
7.	On December 25,
8.	
9.	

Write information about three holidays in your country.

Holiday	Plans
a. a national holiday	In oling to
name:	a leading a
b. a summer holiday name: date:	
c. a winter holiday name: date:	

## Lesson C GRAMMAR AND VOCABULARY

V	Vrite th	ne profession.	
3 4 5	The She He v	would like to be an actor, so he's going to study y would like to be doctors, so they're going to study would like to be a lawyer, so she's going to study would like to be a teacher, so he's going to study would like to be a musician, so she's going to study would like to be software engineers, so we're going to study	
0	Comple	te the conversation. Use would like to.	
	Ingie: Matt:	What's the matter?  I don't like my work! L (get) would like to get a new job.	
A	ingie:	Well, (what, do) Well and the state of the s	
	Matt:	I don't know.	
		(you, work) Was you in an office?	
	Matt:	No, I Offices are boring.	
H	myre:	Well, what about in a school? (you, be)	
N	Matt:	No, I	
A	ngie:	Hmmm (where, work)	
	latt:	I'd like to work in a beautiful place outside.	
A	ngie:	Hmm (you, work)in a park?	
N	latt:	Yes, I! That's a great idea.	
A	nswer	the questions. Use would like to and your ideas.	
1	. Wha	t would you like to do this weekend?	
2	. Wha	t would you like to do next vacation?	
3	. Wha	t would you like to do next time in English class?	
4	· Wha	t would you like to do next year?	

# We asked students: What are your wishes and plans?

Read about these people's dream jobs. Write their dream jobs from the box. One job is extra.



Jeff: "I would like to help sick people. I need to study a lot. In the future, I would like to work in a hospital in Africa."

Job: \_\_\_\_\_



Cristina: "I would like to work with children. I love music—I can play the piano and the guitar, and I can sing. I would like to study in Europe. In the future, I would like to work in a school."

Job: \_\_\_\_\_



Andres: "I love movies. I'm going to make movies with my friends—we're going to use a computer and a video camera. Then I'm going to save money and go to Hollywood. I would like to get a job there."

Job: \_\_\_\_\_



Grace: "I think computers are very interesting. I would like to come up with ways for people to use them better. I am going to study in Australia next year. I would like to get a job in the capital of my country."

Job: \_\_\_\_\_

UNITED KINGDOM
GERMANY
E U R O P E FRANCE
SPAIN  0 mi


•				
<del></del>				 
rite about	your wishes	and plans fo	or the future.	

Twould like to travel in Europe Twant to visit France, England, Spain, and Germany Ineed a lot of money I'm going to get a weekend job and I'm going to work every Saturday and every Sunday Im going to save all my money then I'm going to make plans for my trip I would like to go to Teurope next summer.

#### UNIT 11

#### Review

Solve the crossword puzzle with vocabulary and grammar from this unit.



	- C		
cross		Down	
2.	I have a party. It's my plan. (3 words)	1.	I would like to to a game.
6.	Susan study nursing. It's her plan. (3 words)		Mike and Janie got married ten years ago. It's their
8. 10.	I be a teacher. It's my goal. (3 words) Ruth plays the piano. She's a	3.	"Would you like to be a doctor?" "No, I
12.	Nicolas studied Now he's a doctor.	4.	breakfast, lunch, or dinner
13.	special day	5.	Lisa studied law. Now she's a
	•	7.	We're going to go for dinner at a Chinese restaurant.
		9.	We're going to a barbecue.
			I go to movies every weekend.
Com	plete the conversation with words from the hove		

For my graduation, I (1) \_\_\_\_\_\_ to have a

(2) \_\_\_\_\_\_ meal. My mom (3) \_\_\_\_\_\_ make

memelas, and my aunts, uncles, and cousins (4) \_\_\_\_\_\_ to

come. I would like to have a (5) \_\_\_\_\_ with my friends, too!

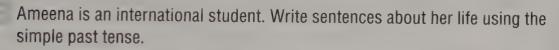
## Lesson A THAMMAN AND VEICABLILARY

Complete the sentences	with	verbs	from	the	box.
------------------------	------	-------	------	-----	------

- 1. Every morning, I \_\_\_\_\_ my house at eight o'clock, and I get on the bus.
- 2. I \_\_\_\_\_ at school at eight forty-five.
- home for lunch. I \_\_\_\_\_ at school, and I 3. I don't \_\_\_\_ eat lunch in the cafeteria.
- 4. In the afternoon, I \_\_\_\_\_ home at four thirty.
- 5. We're Japanese. We \_\_\_\_\_ from Tokyo.
- **6.** Every summer we \_\_\_\_\_\_ to our beach house on Kyushu Island.

#### Write the simple past tense of the verb.

Simple	pasi tense Simple past tenno
1. live	5. move
<b>2.</b> go	6. stay
3. arrive	7. return
4. come	8. leave



- 1. live (Australia / New Zealand) Strangistics by a serious traitions with a
- 2. go to (Melbourne / Sydney)
- 3. move to (Canberra / Perth)
- 4. stay in (an apartment / a hotel)
- **5.** return to (her home country / Australia)


Write simple past tense questions. Use the words in parentheses.

- 1. I arrived late. (when) When did you arrived
- 2. They moved to a new house. (where)
- 3. He left his hometown (when)
- 4. She lived in Europe. (how long) \_\_\_
- 5. They went to a restaurant. (when)
- 6. We stayed in a hotel. (where)





#### Lesson B GRAMMAR ARE VOCABULARY



Javier in 1998



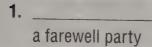
Javier now

Write the year in words.						
<b>1.</b> 1995 _	nineteen ninety-five					
<b>2.</b> 2012 _						
<b>3.</b> 1989 _	`					
<b>4.</b> 2004 _	,					
<b>5.</b> I was be	orn in	·				
6. This yea	ar is					
	famous businessman. Read the mple past tense.	e interview. Complete the sentences				
Reporter:	(when you arrive)	in this country?				
Javier:	I (came)	here in 1998. I (not				
	know)	any English. I (go)				
		to school for two years.				
Reporter:	(why you leave)	your country?				
Javier:	I (leave)	because I (not have)				
		a job.				
Reporter:	(where you live)					
Javier:	Then I started my computer co	in a very small apartment.  ompany, and I worked very hard. In  My father and mother came here.				
Reporter:	(when you return)country?	to your home				
Javier:	I (not return)	for a long time.				
	Then I (return)	there in 2013 for				
	a visit. I (stay)for a month. I was so happy!	with my brother				

## Lesson C CERALINA AND VOCABULARY

What do people do when they move? Write the verb.







2. their house



the tickets



their bags



a passport



6. the bank account



their car



8. their mail

Look at Ed's list. Write questions and answers with the simple past tense.

1.	Did he study for the English test? Yes, he did.	
2.		
3.		
4.		
5.		



	1		
1.			 
2.		J	
3.			
4. ]			
5.			



#### Lesson D TEADING AND WATER



Read the e-mail.

From: cperez@gomail.com To: andy95@gomail.com

Subject: The Trip!!

Hey Andy,

We had a great time on our trip! We left home on April 1. We arrived in New York in the morning, and we visited Times Square and the famous stores. The next day, we stayed in New York, and we went to a very big museum.

On April 3, we went to Washington, D.C. We saw many interesting places, like the White House. The next day, we went shopping. I was very tired.

On April 5, we left Washington, D.C., and went to Miami. Our hotel was at the beach, and the weather was warm and beautiful. We went swimming and bought presents. I bought a present for you, too!

We left the United States on April 7 and returned home. It was a great trip.


See you soon!

Chris

	Swer the questions.  Did Chris like his trip?
2.	When did Chris start his trip?
3.	Where did he go first?
4.	How long did he stay in Washington, D.C.?
5.	What did he buy in Miami?
Со	nplete the brochure.
A A A	crieat American Cities  cril 1 Leave home. Arrive in Go to Times Square, the Statue of Liberty, and many famous  cril 2 A day at the Metropolitan Museum of Art.  cril 3 Leave New York in the morning. Arrive in Go on a tour of the House, the Capitol, and the Smithsonian Museums.  cril 4 Free time to go  cril 5 Go to Stay in a hotel on the for your friends.  cril 7 Leave the United States. Arrive home.  cril 7 Leave the United States. Arrive home.
	throw in the property of

#### Review

Solve the crossword puzzle with vocabulary and grammar from this unit.



cross		Down		
2.	simple past tense of <i>come</i>	. 1.	You need a	to go to another country.
3.	simple past tense of <i>have</i>	4.	I have a bank	
8.	He from England to Australia last year.	5.	At a party, y	ou say goodbye.
10.	1990 in words		simple past tense of	
11.	simple past tense of buy		simple past tense of	
12.	simple past tense of leave		I lived in Japan. I (no	
13.	When arrive in this country?		(2 words)	,
	(2 words)			
14.	simple past tense of stay			

Complete the paragra	aph with words from the box.			going-away
When we (1)	moved to Canada last year,	we		got <del>moved</del>
(2)	our apartment and our (3)	Car	. We did	tickets packed
	we moved. We (4)			sold car
(5)	our passports, and bought (6)	ficket	-	3
Our friends had a (7)	party for us-	—that was the best	thing!	

## **WORLD ENGLISH** series

Student Combo Split 3B

Classroom DVD Levels 2 and 3

Assessment CD-ROM with ExamView® Levels 2 and 3

Classroom Presentation Tool

Audio CD

Teacher's Edition

Student Book with Online Workbook		
Student Book with CD-ROM Student Book with Printed Workbook Student Book Student Combo Split Intro A Student Combo Split Intro B P78-1-285-84842-6 P78-1-285-84851-0	Intro	* 1
Student Book with CD-ROM Student Book with Printed Workbook Student Book Student Combo Split Intro A Student Combo Split Intro B PR8-1-285-84842-6 PR8-1-285-84851-0	Student Book with Online Workbook	070 1 200 00055 0
Student Book with Printed Workbook         978.1-305-36656.5           Student Printed Workbook         978.1-285-84842.6           Student Combo Split Intro A         978.1-285-84842.6           Student Combo Split Intro B         978.1-285-8486.4           Audio CD         978.1-285-8486.0           Classroom DVD Levels Intro and 1         978.1-285-8486.0           Classroom Presentation Tool         978.1-285-84833.9           Jeacher's Edition         978.1-285-84833.9           Assessment CD-ROM with ExamView® Levels Intro and 1         978.1-285-84833.9           Level 1         Student Book with Online Workbook           Student Book with Printed Workbook         978.1-305-09954.9           Student Book with Printed Workbook         978.1-305-09954.9           Student Book with Printed Workbook         978.1-285-84833.8           Student Book with Printed Workbook         978.1-285-84835.8           Student Book with Printed Workbook         978.1-285-8485.7           Student Combo Split 18         978.1-285-8485.7           Audio CD         978.1-285-8485.7           Classroom Presentation Tool         978.1-285-8485.7           Classroom Presentation Tool         978.1-285-8485.3           Student Book with Online Workbook         978.1-285-8485.3           Student Book with Online Workbook<		
Student Book Student Printed Workbook Student Combo Split Intro A Student Combo Split Intro B Audio CD Classroom DVD Levels Intro and 1 Classroom DVD Levels Intro and 1 Student Book with Online Workbook Student Book with Dnline Workbook Student Book with Dnline Workbook Student Book with Dnline Workbook Student Book with Online Workbook Student Book with CD-ROM Student Book with Online Workbook Student Book with Combo Split 1B Audio CD Classroom DVD Levels Intro and 1  Level 2  Student Book with Online Workbook Student Book with Online Workbook Student	Student Book with Printed Workbook	
Student Combo Split Intro A         978-1-285-84842-6           Student Combo Split Intro B         978-1-285-8485-7           Audio CD         978-1-285-84866-7           Classroom DVD Levels Intro and 1         978-1-285-84960-3           Classroom Presentation Tool         978-1-285-84900-3           Teacher's Edition         978-1-285-84833-9           Assessment CD-ROM with ExamView® Levels Intro and 1         978-1-285-84833-9           Level 1         Student Book with Online Workbook           Student Book with Online Workbook         978-1-305-08954-9           Student Book with Printed Workbook         978-1-305-36657-2           Student Book with Printed Workbook         978-1-285-8485-3           Student Book with Printed Workbook         978-1-285-8485-3           Student Combo Split 1A         978-1-285-8485-3           Student Combo Split 1B         978-1-285-8485-3           Audio CD         978-1-285-8485-3           Classroom DVD Levels Intro and 1         978-1-285-8485-3           Classroom Presentation Tool         978-1-285-8485-3           Teacher's Edition         978-1-285-8485-3           Level 2         Student Book with Online Workbook         978-1-285-8485-3           Student Book with Online Workbook         978-1-285-8485-3           Student Book with Online Wor		
Student Combo Split Intro B         978-1-285-84856-3           Student Combo Split Intro B         978-1-285-84856-3           Audio CD         978-1-285-84856-1           Classroom Presentation Tool         978-1-285-84856-1           Teacher's Edition         978-1-285-84853-2           Assessment CD-ROM with ExamView® Levels Intro and 1         978-1-285-84838-9           Assessment CD-ROM with ExamView® Levels Intro and 1         978-1-285-8485-2           Level 1         Student Book with Online Workbook         978-1-285-8485-3           Student Book with CD-ROM         978-1-285-8485-3           Student Book with Printed Workbook         978-1-285-8485-4           Student Printed Workbook         978-1-285-8485-4           Student Combo Split 1A         978-1-285-8485-4           Student Combo Split 1B         978-1-285-8485-4           Audio CD         978-1-285-8485-4           Classroom DVD Levels Intro and 1         978-1-285-8485-4           Classroom Presentation Tool         978-1-285-8485-2           Level 2         Student Book with Online Workbook         978-1-285-8485-3           Student Book with Online Workbook         978-1-285-8485-3           Student Book with Online Workbook         978-1-285-84861-7           Student Book with Online Workbook         978-1-285-84861-7	Student Printed Workbook	
Student Combo Split Intro B Audio CD Audio CD  S78-1-285-84857-0 S78-1-285-84857-0 S78-1-285-84857-0 S78-1-285-84857-0 S78-1-285-84850-1 Classroom Presentation Tool Teacher's Edition Assessment CD-ROM with ExamView® Levels Intro and 1  Student Book with Online Workbook Student Book with Printed Workbook Student Book with Split 1A Student Combo Split 1A Student Combo Split 1B S78-1-285-84853-2  Classroom DVD Levels Intro and 1 Classroom DVD Levels Intro and 1 S78-1-285-84850-1 Student Book with Online Workbook Student Book with Online Workbook Student Book with Online Workbook Student Book with Printed Workbook Student Book with Online Workbook Student Printed Workbook Student Book with Printed Workbook Student Book with Online Workbook Student Book with Printed Workbook Student Book with Online Workbook Student Book with Printed Workbook Student Book with Online Workbook Student Book with Printed Workbook Student Book wi	Student Combo Split Intro A	
Audio CD Classroom DVD Levels Intro and 1 Classroom Presentation Tool Facher's Edition Assessment CD-ROM with ExamView® Levels Intro and 1  Student Book with Online Workbook Student Book with Printed Workbook Student Book with Printed Workbook Student Book with Printed Workbook Student Book with Online Workbook Student Book with Online Workbook Student Book with Printed Workbook Student Book with P		
Ciassroom Presentation Tool 978-1-285-84900-3 Teacher's Edition 978-1-285-84900-3 Assessment CD-ROM with ExamView® Levels Intro and 1  Student Book with Online Workbook 978-1-285-84835-2  Level 1  Student Book with Online Workbook 978-1-285-84835-8 Student Book with Printed Workbook 978-1-285-84835-8 Student Book with Printed Workbook 978-1-285-84835-8 Student Printed Workbook 978-1-285-84835-8 Student Printed Workbook 978-1-285-84835-8 Student Combo Spilt 1A 978-1-285-84843-3 Student Combo Spilt 1B 978-1-285-84843-3 Addio CD 978-1-285-84850-1 Classroom DVD Levels Intro and 1 978-1-285-84850-1 Classroom Presentation Tool 978-1-285-8483-8 Assessment CD-ROM with ExamView® Levels Intro and 1 978-1-285-84853-2  Level 2  Student Book with Online Workbook 978-1-305-30658-9 Student Book with Printed Workbook 978-1-305-30658-9 Student Book with Printed Workbook 978-1-285-8483-0 Student Book with Printed Workbook 978-1-285-8483-0 Student Book with Printed Workbook 978-1-285-8483-0 Student Printed Workbook 978-1-285-8483-0 Student Combo Spilt 2B 978-1-285-8485-1 Addio CD 978-1-285-8485-1 Classroom DVD Levels 2 and 3 Classroom Presentation Tool 978-1-285-8485-1 Classroom Presentation		
Classroom Presentation Tool Teacher's Edition Assessment CD-ROM with ExamView® Levels Intro and 1  Evel 1  Student Book with Online Workbook Student Book with Printed Workbook Student Book with Printed Workbook Student Book with Printed Workbook Student Book with Printed Workbook Student Book with Online Workbook Student Book with Online Workbook Student Book with Printed Workbook Student Combo Split 2B Audio CD Classroom Presentation Tool Student Book with Printed Workbook Student Combo Split 2B Audio CD Classroom Presentation Tool Student Book with Printed Workbook	Classroom DVD Levels Intro and 1	
Teacher's Edition         978-1-285-84838-9           Assessment CD-ROM with ExamView® Levels Intro and 1         978-1-285-84853-2           Level 1         Student Book with Online Workbook         978-1-305-08954-9           Student Book with Printed Workbook         978-1-285-84835-8           Student Book with Printed Workbook         978-1-285-8483-8           Student Printed Workbook         978-1-285-84843-3           Student Combo Split 1A         978-1-285-8485-7           Student Combo Split 1B         978-1-285-8485-1           Audio CD         978-1-285-8485-1           Classroom DVD Levels Intro and 1         978-1-285-84830-1           Classroom Presentation Tool         978-1-285-84830-1           Teacher's Edition         978-1-285-84839-6           Assessment CD-ROM with ExamView® Levels Intro and 1         978-1-285-84853-2           Level 2         Student Book with Online Workbook         978-1-285-8483-6           Student Book with Orline Workbook         978-1-285-8483-6           Student Book with Orline Workbook         978-1-285-84860-0           Pare-1-285-84860-0         978-	Classroom Presentation Tool	
Assessment CD-ROM with ExamView® Levels Intro and 1   978-1-285-84853-2		
Student Book with Online Workbook       978-1-305-08954-9         Student Book with CD-ROM       978-1-285-84835-8         Student Book with Printed Workbook       978-1-305-36657-2         Student Book       978-1-285-817142-4         Student Printed Workbook       978-1-285-8485-7         Student Combo Split 1A       978-1-285-8485-7         Audio CD       978-1-285-8485-1         Classroom DVD Levels Intro and 1       978-1-285-84850-1         Classroom Presentation Tool       978-1-285-84850-1         Teacher's Edition       978-1-285-84850-2         Level 2         Student Book with Online Workbook       978-1-285-8483-2         Level 2         Student Book with Online Workbook       978-1-305-08953-2         Student Book with Printed Workbook       978-1-305-36658-9         Student Book with Printed Workbook       978-1-285-84844-0         Student Combo Split 2A       978-1-285-84860-0         Student Combo Split 2B       978-1-285-84861-7         Audio CD       978-1-285-84861-7         Classroom DVD Levels 2 and 3       978-1-285-84861-7         Classroom DVD Levels 2 and 3       978-1-285-84861-7         Classroom DVD Levels 2-80 Agent Split Spl	Assessment CD-ROM with ExamView® Levels Intro and 1	978-1-285-84853-2
Student Book with Online Workbook       978-1-305-08954-9         Student Book with CD-ROM       978-1-285-84835-8         Student Book with Printed Workbook       978-1-305-36657-2         Student Book       978-1-285-87142-4         Student Printed Workbook       978-1-285-8485-7         Student Combo Split 1A       978-1-285-8485-7         Audio CD       978-1-285-8485-1         Classroom DVD Levels Intro and 1       978-1-285-84850-1         Classroom Presentation Tool       978-1-285-84850-1         Teacher's Edition       978-1-285-84853-2          Level 2         Student Book with Online Workbook       978-1-285-8483-2         Level 2         Student Book with Online Workbook       978-1-285-8483-5         Student Book with Printed Workbook       978-1-285-8483-6         Student Book with Printed Workbook       978-1-285-8484-0         Student Combo Split 2A       978-1-285-84860-7         Student Combo Split 2B       978-1-285-84861-7         Audio CD       978-1-285-84861-7         Classroom DVD Levels 2 and 3       978-1-285-84861-7         Classroom DVD Levels 2 and 3       978-1-285-84861-7         Classroom DVD Levels 2 and 3       978-1-285-84861-7         Teacher's Edition       978-1-285-84861-7	Level 1	
Student Book with CD-ROM Student Book with Printed Workbook Student Combo Split 1A Student Combo Split 1B Student Split		
Student Book with Printed Workbook  \$978.1-305.36657-2 \$Student eBook  \$178.1-285-84858-7 \$142-4 \$150 yr8.1-285-84858-7 \$142-4 \$150 yr8.1-285-84858-7 \$150 yr8.1-285-84868-7 \$150 yr8.1-285-84861-7 \$150 yr8.		
Student eBook       978-1-285-84843-3         Student Printed Workbook       978-1-285-84843-3         Student Combo Split 1A       978-1-285-84858-4         Audio CD       978-1-285-84859-4         Classroom DVD Levels Intro and 1       978-1-285-84850-1         Classroom Presentation Tool       978-1-285-84801-0         Teacher's Edition       978-1-285-84839-6         Assessment CD-ROM with ExamView® Levels Intro and 1       978-1-285-84833-2         Level 2       Student Book with Online Workbook       978-1-305-08953-2         Student Book with CD-ROM       978-1-285-84836-5         Student Book with Printed Workbook       978-1-285-84863-5         Student Printed Workbook       978-1-285-84844-0         Student Printed Workbook       978-1-285-84860-0         Student Combo Split 2A       978-1-285-84860-0         Student Combo Split 2B       978-1-285-84861-7         Audio CD       978-1-285-84861-7         Classroom DVD Levels 2 and 3       978-1-285-84851-8         Classroom Presentation Tool       978-1-285-84851-8         Classroom Presentation Tool       978-1-285-84851-8         Assessment CD-ROM with ExamView® Levels 2 and 3       978-1-285-84854-9         Level 3       Student Book with Online Workbook         Student Book with Online Wo		
Student Printed Workbook       978-1-285-84843-3         Student Combo Split 1A       978-1-285-84858-7         Student Combo Split 1B       978-1-285-84859-4         Audio CD       978-1-285-84850-1         Classroom DVD Levels Intro and 1       978-1-285-84850-1         Classroom Presentation Tool       978-1-285-84801-0         Teacher's Edition       978-1-285-84839-6         Assessment CD-ROM with ExamView® Levels Intro and 1       978-1-285-84853-2         Level 2       Student Book with Online Workbook       978-1-285-84853-2         Student Book with CD-ROM       978-1-285-84853-2         Student Book with Printed Workbook       978-1-285-84863-3         Student Book with Printed Workbook       978-1-285-84864-0         Student Combo Split 2A       978-1-285-84844-0         Student Combo Split 2B       978-1-285-84861-0         Audio CD       978-1-285-84861-8         Classroom DVD Levels 2 and 3       978-1-285-84851-8         Classroom Presentation Tool       978-1-285-8480-2         Teacher's Edition       978-1-285-84854-9         Level 3       Student Book with Online Workbook         Student Book with Online Workbook       978-1-285-84837-2         Student Book with Printed Workbook       978-1-305-36659-6         Student Book with Print		
Student Combo Split 1A		
Student Combo Split 1B       978-1-285-84859-4         Audio CD       978-1-285-84859-1         Classroom DVD Levels Intro and 1       978-1-285-84850-1         Classroom Presentation Tool       978-1-285-84901-0         Feacher's Edition       978-1-285-84839-6         Assessment CD-ROM with ExamView® Levels Intro and 1       978-1-285-84839-6         Level 2       Student Book with Online Workbook       978-1-285-84853-2         Student Book with CD-ROM       978-1-285-84853-2         Student Book with Printed Workbook       978-1-285-84856-5         Student Book with Printed Workbook       978-1-285-8483-6         Student Combo Split 2A       978-1-285-84860-0         Student Combo Split 2B       978-1-285-84861-7         Audio CD       978-1-285-84861-7         Classroom DVD Levels 2 and 3       978-1-285-84851-8         Classroom Presentation Tool       978-1-285-8480-2         Teacher's Edition       978-1-285-84840-2         Assessment CD-ROM with ExamView® Levels 2 and 3       978-1-285-84854-9         Level 3       Student Book with Online Workbook         Student Book with Printed Workbook       978-1-305-36659-6         Student Book with Printed Workbook       978-1-305-36659-6         Student Book with Printed Workbook       978-1-285-84837-2 <td></td> <td></td>		
Audio CD Classroom DVD Levels Intro and 1 Classroom Presentation Tool Teacher's Edition Assessment CD-ROM with ExamView® Levels Intro and 1  Student Book with Online Workbook Student Book with Printed Workbook Student Book with Printed Workbook Student Printed Workbook Student Printed Workbook Student Combo Split 2A Student Combo Split 2A Classroom DVD Levels 2 and 3 Classroom DVD Levels 2 and 3 Classroom Presentation Tool Teacher's Edition Assessment CD-ROM with ExamView® Levels 2 and 3 Student Book with Online Workbook Student Combo Split 2B Student Spok with Online Workbook Student Spok with Online Workbook Student Book with Printed Workbook		
Classroom DVD Levels Intro and 1 Classroom Presentation Tool Teacher's Edition		
Classroom Presentation Tool Teacher's Edition 978-1-285-84901-0 Teacher's Edition 978-1-285-84839-6 Assessment CD-ROM with ExamView® Levels Intro and 1 978-1-285-84853-2  Level 2  Student Book with Online Workbook 978-1-285-84836-5 Student Book with Printed Workbook 978-1-285-84836-5 Student Book with Printed Workbook 978-1-285-84836-5 Student eBook 978-1-285-87143-1 Student Printed Workbook 978-1-285-84844-0 Student Combo Split 2A 978-1-285-84860-0 Student Combo Split 2B 978-1-285-84861-3 Classroom DVD Levels 2 and 3 978-1-285-84851-8 Classroom Presentation Tool 978-1-285-84851-8 Classroom Presentation Tool 978-1-285-8480-2 Assessment CD-ROM with ExamView® Levels 2 and 3 978-1-285-84854-9  Level 3  Student Book with Online Workbook 978-1-285-84837-2 Student Book with Printed Workbook 978-1-285-84837-2 Student Book with Printed Workbook 978-1-285-84837-2 Student Book with Printed Workbook 978-1-285-87144-8	Classroom DVD Levels Intro and 1	
Teacher's Edition Assessment CD-ROM with ExamView® Levels Intro and 1  P78-1-285-84839-6 978-1-285-84853-2  Level 2  Student Book with Online Workbook Student Book with CD-ROM 978-1-285-84836-5 Student Book with Printed Workbook 978-1-285-84836-5 Student Book with Printed Workbook 978-1-285-84836-5 Student Printed Workbook 978-1-285-84844-0 Student Combo Split 2A 978-1-285-84860-0 Student Combo Split 2B 978-1-285-84861-7 Audio CD Classroom DVD Levels 2 and 3 Classroom DVD Levels 2 and 3 Student's Edition Assessment CD-ROM with ExamView® Levels 2 and 3  Student Book with Online Workbook 978-1-285-84854-9  Level 3  Student Book with Online Workbook 978-1-285-84837-2 Student Book with Printed Workbook 978-1-285-84837-2 Student Book with Printed Workbook 978-1-285-87144-8		
Assessment CD-ROM with ExamView® Levels Intro and 1       978-1-285-84853-2         Level 2       Student Book with Online Workbook       978-1-305-08953-2         Student Book with CD-ROM       978-1-285-84836-5         Student Book with Printed Workbook       978-1-285-87143-1         Student Printed Workbook       978-1-285-84840-0         Student Combo Split 2A       978-1-285-84860-0         Student Combo Split 2B       978-1-285-84848-8         Audio CD       978-1-285-84848-8         Classroom DVD Levels 2 and 3       978-1-285-84851-8         Classroom Presentation Tool       978-1-285-84840-2         Teacher's Edition       978-1-285-84840-2         Assessment CD-ROM with ExamView® Levels 2 and 3       978-1-285-84854-9         Level 3       **         Student Book with Online Workbook       978-1-305-08952-5         Student Book with Printed Workbook       978-1-305-36659-6         Student Book with Printed Workbook       978-1-285-87144-8	Teacher's Edition	
Student Book with Online Workbook       978-1-305-08953-2         Student Book-with CD-ROM       978-1-285-84836-5         Student Book with Printed Workbook       978-1-305-36658-9         Student eBook       978-1-285-87143-1         Student Printed Workbook       978-1-285-84861-7         Student Combo Split 2A       978-1-285-84861-7         Audio CD       978-1-285-84881-8         Classroom DVD Levels 2 and 3       978-1-285-84851-8         Classroom Presentation Tool       978-1-285-84902-7         Teacher's Edition       978-1-285-84840-2         Assessment CD-ROM with ExamView® Levels 2 and 3       978-1-285-84854-9         Level 3       ***         Student Book with Online Workbook       978-1-305-08952-5         Student Book with Printed Workbook       978-1-285-84837-2         Student Book with Printed Workbook       978-1-305-36659-6         Student eBook       978-1-285-87144-8	Assessment CD-ROM with ExamView® Levels Intro and 1	.978-1-285-84853-2
Student Book with Online Workbook       978-1-305-08953-2         Student Book-with CD-ROM       978-1-285-84836-5         Student Book with Printed Workbook       978-1-305-36658-9         Student eBook       978-1-285-8484-9         Student Printed Workbook       978-1-285-84860-0         Student Combo Split 2A       978-1-285-84861-7         Audio CD       978-1-285-84861-7         Classroom DVD Levels 2 and 3       978-1-285-84851-8         Classroom Presentation Tool       978-1-285-84902-7         Teacher's Edition       978-1-285-8480-2         Assessment CD-ROM with ExamView® Levels 2 and 3       978-1-285-84854-9         Level 3       ***         Student Book with Online Workbook       978-1-305-08952-5         Student Book with Printed Workbook       978-1-285-84837-2         Student Book with Printed Workbook       978-1-305-36659-6         Student eBook       978-1-285-87144-8	Level 2	
Student Book_with CD-ROM       978-1-285-84836-5         Student Book with Printed Workbook       978-1-305-36658-9         Student eBook       978-1-285-87143-1         Student Printed Workbook       978-1-285-84844-0         Student Combo Split 2A       978-1-285-84860-0         Student Combo Split 2B       978-1-285-848861-7         Audio CD       978-1-285-84848-8         Classroom DVD Levels 2 and 3       978-1-285-84851-8         Classroom Presentation Tool       978-1-285-8480-2         Teacher's Edition       978-1-285-84840-2         Assessment CD-ROM with ExamView® Levels 2 and 3       978-1-285-84854-9         Level 3       978-1-305-08952-5         Student Book with Online Workbook       978-1-285-84837-2         Student Book with Printed Workbook       978-1-305-36659-6         Student eBook       978-1-285-87144-8		
Student Book with Printed Workbook       978-1-305-36658-9         Student eBook       978-1-285-87143-1         Student Printed Workbook       978-1-285-84844-0         Student Combo Split 2A       978-1-285-84860-0         Student Combo Split 2B       978-1-285-84861-7         Audio CD       978-1-285-84848-8         Classroom DVD Levels 2 and 3       978-1-285-84851-8         Classroom Presentation Tool       978-1-285-848902-7         Teacher's Edition       978-1-285-84840-2         Assessment CD-ROM with ExamView® Levels 2 and 3       978-1-285-84854-9         Level 3       **         Student Book with Online Workbook       978-1-305-08952-5         Student Book with CD-ROM       978-1-285-84837-2         Student Book with Printed Workbook       978-1-285-84837-2         Student Book with Printed Workbook       978-1-285-87144-8		
Student eBook       978-1-285-87143-1         Student Printed Workbook       978-1-285-84844-0         Student Combo Split 2A       978-1-285-84860-0         Student Combo Split 2B       978-1-285-84861-7         Audio CD       978-1-285-84848-8         Classroom DVD Levels 2 and 3       978-1-285-84851-8         Classroom Presentation Tool       978-1-285-84902-7         Teacher's Edition       978-1-285-84840-2         Assessment CD-ROM with ExamView® Levels 2 and 3       978-1-285-84854-9         Level 3       978-1-285-84837-2         Student Book with Online Workbook       978-1-285-84837-2         Student Book with Printed Workbook       978-1-285-84837-2         Student Book with Printed Workbook       978-1-285-87144-8		
Student Printed Workbook       978-1-285-84844-0         Student Combo Split 2A       978-1-285-84860-0         Student Combo Split 2B       978-1-285-848461-7         Audio CD       978-1-285-84848-8         Classroom DVD Levels 2 and 3       978-1-285-84851-8         Classroom Presentation Tool       978-1-285-84902-7         Teacher's Edition       978-1-285-84840-2         Assessment CD-ROM with ExamView® Levels 2 and 3       978-1-285-84854-9         Level 3       **         Student Book with Online Workbook       978-1-305-08952-5         Student Book with CD-ROM       978-1-285-84837-2         Student Book with Printed Workbook       978-1-305-36659-6         Student eBook       978-1-285-87144-8		
Student Combo Split 2A       978-1-285-84860-0         Student Combo Split 2B       978-1-285-84861-7         Audio CD       978-1-285-84848-8         Classroom DVD Levels 2 and 3       978-1-285-84851-8         Classroom Presentation Tool       978-1-285-848902-7         Teacher's Edition       978-1-285-84840-2         Assessment CD-ROM with ExamView® Levels 2 and 3       978-1-285-84854-9         Level 3       978-1-285-84837-2         Student Book with Online Workbook       978-1-285-84837-2         Student Book with Printed Workbook       978-1-305-36659-6         Student eBook       978-1-285-87144-8		
Student Combo Split 2B       978-1-285-84861-7         Audio CD       978-1-285-84848-8         Classroom DVD Levels 2 and 3       978-1-285-84851-8         Classroom Presentation Tool       978-1-285-84902-7         Teacher's Edition       978-1-285-84840-2         Assessment CD-ROM with ExamView® Levels 2 and 3       978-1-285-84854-9         Level 3       **         Student Book with Online Workbook       978-1-305-08952-5         Student Book with CD-ROM       978-1-285-84837-2         Student Book with Printed Workbook       978-1-305-36659-6         Student eBook       978-1-285-87144-8		2
Audio CD Classroom DVD Levels 2 and 3 Classroom Presentation Tool Teacher's Edition Assessment CD-ROM with ExamView® Levels 2 and 3  Student Book with Online Workbook Student Book with CD-ROM Student Book with Printed Workbook Student eBook		
Classroom DVD Levels 2 and 3       978-1-285-84851-8         Classroom Presentation Tool       978-1-285-84902-7         Teacher's Edition       978-1-285-84840-2         Assessment CD-ROM with ExamView® Levels 2 and 3       978-1-285-84854-9         Level 3       **         Student Book with Online Workbook       978-1-305-08952-5         Student Book with CD-ROM       978-1-285-84837-2         Student Book with Printed Workbook       978-1-305-36659-6         Student eBook       978-1-285-87144-8		
Classroom Presentation Tool       978-1-285-84902-7         Teacher's Edition       978-1-285-84840-2         Assessment CD-ROM with ExamView® Levels 2 and 3       978-1-285-84854-9         Level 3       *         Student Book with Online Workbook       978-1-305-08952-5         Student Book with CD-ROM       978-1-285-84837-2         Student Book with Printed Workbook       978-1-305-36659-6         Student eBook       978-1-285-87144-8		
Teacher's Edition       978-1-285-84840-2         Assessment CD-ROM with ExamView® Levels 2 and 3       978-1-285-84854-9         Level 3       *         Student Book with Online Workbook       978-1-305-08952-5         Student Book with CD-ROM       978-1-285-84837-2         Student Book with Printed Workbook       978-1-305-36659-6         Student eBook       978-1-285-87144-8		
Assessment CD-ROM with ExamView® Levels 2 and 3  Level 3  Student Book with Online Workbook Student Book with CD-ROM Student Book with Printed Workbook Student Book with Printed Workbook Student eBook Student eBook Student eBook		
Student Book with Online Workbook Student Book with CD-ROM 978-1-285-84837-2 Student Book with Printed Workbook 978-1-285-87144-8	Assessment CD-ROM with ExamView® Levels 2 and 3	
Student Book with Online Workbook Student Book with CD-ROM 978-1-285-84837-2 Student Book with Printed Workbook Student eBook 978-1-285-87144-8	Level 3	
Student Book with CD-ROM 978-1-285-84837-2 Student Book with Printed Workbook 978-1-305-36659-6 Student eBook 978-1-285-87144-8		070 4 005 0005
Student Book with Printed Workbook Student eBook 978-1-305-36659-6 978-1-285-87144-8		
Student eBook 978-1-285-87144-8		
		,
	Student Printed Workbook	978-1-285-84845-7
Student Combo Split 3A 978-1-285-86862-4		

978-1-285-84863-1

978-1-285-84849-5

978-1-285-84851-8

978-1-285-84903-4

978-1-285-84841-9

978-1-285-84854-9

# WORLD ENGLISHIntro

**SECOND EDITION** 

# REAL PEOPLE REAL PLACES REAL LANGUAGE

Featuring content from National Geographic and TED, the new edition of the four-level *World English* series brings the most amazing stories about our planet and compelling ideas from around the world to the integrated-skills classroom. Riveting images, fascinating topics, and high-quality video from remarkable thinkers and doers will inspire students to engage with ideas and each other.

The **Print Workbooks** for *World English*, Second Edition offer additional practice for all of the skills taught in the student books, along with an additional thematically-related reading for each unit!









National Geographic Learning, a part of Cengage Learning, provides customers with a portfolio of quality materials for PreK-12, academic, and adult education. It provides instructional solutions for EFL/ESL, reading and writing, science, social studies, and assessment, spanning early childhood through adult in the U.S. and global markets. **Visit NGL.Cengage.com** 

